EuroHeartCare

Annual Congress of the Council on Cardiovascular Nursing and Allied Professions



Post Congress Report

TABLE OF CONTENT

1. GI	GENERAL INFORMATION	3
1.1	Introduction	3
1.2	History	3
1.3	COMMITTEES	3
1.4	CONGRESS DATES AND LOCATION	4
1.5	Venue	4
1.6	TIMETABLE	5
1.7	ESC STAND	6
1.8	Media Monitoring	8
2. SC	SCIENTIFIC INFORMATION	9
2.1	GENERAL INFORMATION	9
2.2	Special Sessions	9
2.3	FACULTY	9
2.4	ABSTRACTS	10
2.5	Membership	11
3. RE	REGISTRATION & ATTENDANCE	13
3.1	Total attendance	13
3.	3.1.1 Individual Vs Group attendees	13
3.2	By Country	14
3.3	By Region	16
4. IN	NDUSTRY	17
4.1	Exhibitors	17
4.2	SATELLITE SYMPOSIA	17
5. AI	ANNEXE – POST CONGRESS SURVEY	18
5 1	POST CONGRESS SURVEY	18

1. GENERAL INFORMATION

1.1 Introduction

The Annual Spring Meeting on Cardiovascular Nursing became **EuroHeartCare** in 2013. This change has come about as a result of detailed discussions with our members and careful consideration by the ESC Board and Executives. The outcome of these consultations was that our previous conference title "Annual Spring Meeting" was no longer effective and did not adequately represent the nature of the meeting.

The aim is to represent a multidisciplinary audience and welcome not only to nurses but also to our Allied Health Professional and Medical colleagues.

CCNAP is the ESC Council on Cardiovascular Nursing and Allied Professions. CCNAP was officially launched in Barcelona on the 5 September 2006. The Council was developed from the Working Group on Cardiovascular Nursing (established in 1991).

1.2 History

12th Annual Spring Meeting on Cardiovascular Nursing

22-23 March 2013 (in collaboration with the British association for nursing in Cardiovascular Care) Glasgow, Scotland

12th Annual Spring Meeting on Cardiovascular Nursing

16 – 17 March, 2012 (in collaboration with the Working Group for Cardiovascular Nurses and Allied Professions)
Copenhagen, Denmark

11th Annual Spring Meeting on Cardiovascular Nursing

1 – 2 April, 2011 (in collaboration with the Belgian Working Group for Cardiovascular Nursing) Brussels, Belgium

1.3 Committees

Organising Committee	Programme Committee	Advisory Board
Felicity Astin, GB	Catherine Bellew, IE	Dan Atar, NO
Gunhild Brørs, NO	Josiane Boyne, NL	Geneviève Derumeaux, FR
Nina Fålun, NO	Pedro Miguel Caeiro Almeida, PT	Kenneth Dickstein, NO
Donna Fitzsimons, GB	Fatma Demir, TR	Lars Gullestad, NO
Kari Hanne Gjeilo, NO	Kenneth Dickstein, NO	Rune Haaverstad, NO
Glenys Hamilton, NO	Inger Ekman, SE	Torstein Hole, NO
Tove Aminda Hanssen, NO	Glenys Hamilton, NO	Michel Komajda, FR
Jeroen Hendriks, NL	Tina Hansen, DK	Steen Dalby Kristensen, DK
Tiny Jaarsma, SE	Ioanna Hatzina, GR	Alf Inge Larsen, NO
Catriona Jennings, GB	Loreena Hill, GB	Jan Erik Nordrehaug, NO
Marianne Jørgensen, NO	Simona Inkrot, NZ	Otto A. Smiseth, NO
Mattie Lenzen, NL	Jennifer Jones, IE	Terje Steigen, NO
Ingvild Morken, NO	Stefan Koeberich, DE	Eva Swahn, SE
Tone M Norekvål, NO	Elaine Laws, IT	Rune Wiseth, NO
Siv Olsen, NO	Agnieszka Mlynarska, PL	
Kjersti Oterhals, NO	Tone M Norekvål, NO	
Susanne S. Pedersen, NL	Siv Olsen, NO	
Mona Schlyter, SE	Susanne S. Pedersen, NL	
Kaat Siebens, BE	Panoraia Rammou, GR	
	Mojgan Sani, GB	
	Henneke Versteeg, NL	

1.4 Congress dates and location

EuroHeartCare 2014 was held in Stavanger, Norway, on April 4-5 2014.

1.5 Venue

The venue chosen for EuroHeartCare 2014 is Stavanger Forum

Stavanger Forum is located 3km from the city centre and 13km from Stavanger Sola Airport. Stavanger Forum is adjoined with the Rica Forum Hotel used for Faculty, Board and Staff.



Although split on two different levels, the layout of EuroHeartCare 2014 fit perfectly well within existing spaces of Stavanger Forum.

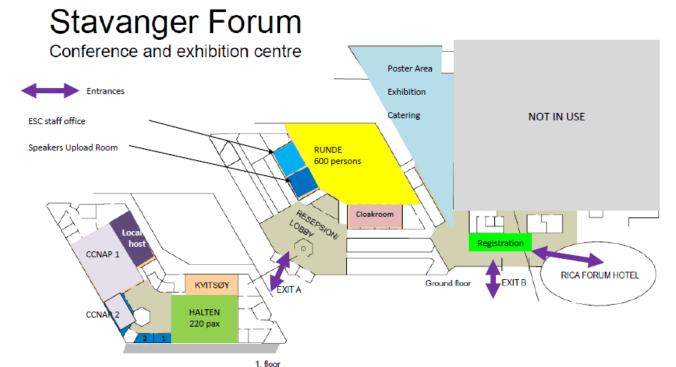
Congress Areas

Registration Forum Plaza Foyer

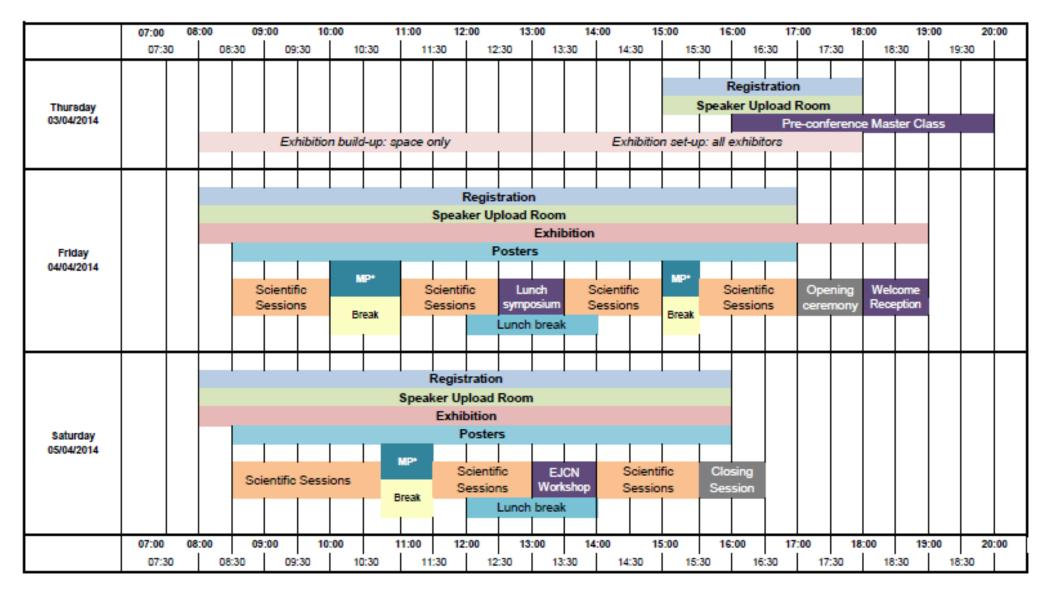
Poster AreaForum PlazaExhibitionForum Plaza

Lectures were split in two rooms:

- RUNDE, capacity 600
- HALTEN, capacity 220



1.6 Timetable



1.7 ESC Stand

Type of stand

- 12m² stand package
- 2 counters
- 2 tables
- 4 chairs



Figures 2014

- Total of 495 participants (+23,5% from 2013)
- There were a total of 17 stands and 12 exhibitors onsite
- 2038 documents were sent and 1365 documents distributed (67%)
- 639 Pocket Guidelines distributed (Heart Failure 2012; Ami Stemi 2012; Cardiac Pacing 2013; Stable Coronorary Disease)
- 340 give away handed out (magnets, loud speakers, congress calendar)
- 89 new members via membership online terminals (almost 20% of the 450 active delegates).

Distributed documents

Top 5 distributed (journals not included)

- POCKET GUIDELINES Heart Failure 2012 (150)
- POCKET GUIDELINES Ami Stemi 2012 (150)
- ACCA Toolkit (100)
- ESC 2014 Barcelona Advance programme (100)

Top distributed give-aways:

- Magnets Barcelona 2014 (160)
- ESC Congresses Calendar (100)
- Iphone mega speakers (80)

Note: only ESC 3 items available

Journals:

- European Heart Journal (40)
- Cardiovascular Research (20)
- EP Europace (30)
- European Heart Journal Cardiovascular imaging (25)
- European Journal of Cardiovascular Nursing (5)
- European Journal of Preventive Cardiology (50)
- European Heart Journal Acute Cardiovascular Care (20)
- EuroIntervention (15)

Total of 205 copies available and 156 were distributed (76%). (Cf. H:\Projects\Congresses\2014\EuroHeartCare 2014 - Stavanger\Stand\Previsionnel marketing copies 2014)

Top 3 distributed

- European Journal of Preventive Cardiology
- European Heart Journal Acute Cardiovascular Care
- Cardiovascular Research

Note: 60 copies of European Journal of Heart Failure were ordered but were not delivered.(cf: Publications Department)

Logistics and Location

The location of the stand was optimal as it was in the middle of the exhibition and the poster areas. This did not appear to be so on the floorplan.

This location helped us to attract people on stand. Once the person reached us, we could offer the product that fits the participants' needs.

Communications on the Stand

Priorities:

- Improve ESC visibility
- Improve CCNAP visibility and attract new CCNAP members.

Products, Publications and Services

Recommendations: product

- Goodies: appreciated by the participants
- Documents: some documents were not taken we should improve the targeting (example: COT flyers and FESC flyers not distributed)
- Journals: some journals were not taken we should improve the targeting (example: take less European Heart Journal Cardiovascular imaging)

Membership

Membership:

• With 89 new members created on site, the total number of CCNAP members who attended the congress was 241 (15.56 % of the CCNAP membership and 53.5% of the total number of active delegates).

New members received CCNAP notepads, USB cards and 2 pocket guidelines. They were highly appreciated.

1.8 Media Monitoring

Releases

26/02/2014: Cardiovascular nursing congress highlights psychological links to heart disease

04/04/2014: Depression increases heart failure risk by 40%

05/04/2014: Poor sleep doubles hospitalisations in heart failure patients

05/04/2014: Visualising a safe place reduces procedural pain

Key facts

EuroHeartCare 2014Number of articles: 362

EuroHeartCare 2013Number of articles: 79

Press release	No articles*
Depression	195
Visualising a safe place	94
Sleep	63

^{*} The remainder is general coverage

Top coverage

Medical

Medical News Today, Sciences et Avenir, Top Santé

Lay

Huffington Post, Health, El Pais, Le Figaro, Philly, Slate, Irish Independent, Times of India

Newswire

U.S. News & World Report, Yahoo!, MSN, UPI

Financial

Forbes

2. SCIENTIFIC INFORMATION

2.1 General Information

2 Lecture rooms

21 Sessions

13 Pre-arranged sessions

- o 1 Workshop session
- o 2 Special sessions
- o 10 Symposium

200 Abstracts Received

169 Abstracts Accepted (85%)

8 Abstract-based sessions

- o 3 Oral Abstract Sessions
- o 3 Moderated Poster sessions
- o 2 Poster Sessions

73 Faculty Members

111 Roles

- o 41 roles of Chairperson
- o 52 roles of Speaker
- o 9 roles of Poster Discussant
- o 9 roles of Abstract Judge

2.2 Special Sessions

Inaugural Session of EuroHeartCare New Frontiers in Cardiac Care

2.3 Faculty

Activities

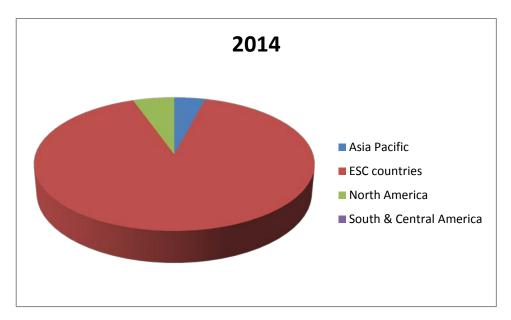
	20	13	20 ⁻	14
	Persons	Roles	Persons	Roles
Chairperson	32	-	39	41
Speaker	42	-	43	52
Discussant			9	9
Abstract Judge			5	9
Other	9	-		-
Total	83	63	96*	111

^{*} Doesn't match 73 because some faculty may have a chair AND a speaker role. In this table they are counted twice

o Role distribution

	2013	2014
1	48	49
2	12	15
3	2	5
4	-	3
5	1	1
6	-	-
Total	63	73

	2013	2014
Asia Pacific	1	3
ESC countries	82	66
North America	-	4
South & Central America	-	-
Total	83	73



2.4 Abstracts

o General information

	2012	2013	2014	+/- 2013/2014
Submitted	205	189	200	+11
Withdrawn	-	1	3	+2
Accepted	172	162	169	+7
- oral	27	27	27	0
- poster	120	104	119	+5
- moderated poster	25	19	21	+2
- Pre arranged progr.	-	-	2	+2
- withdrawn	13	12	8	-7
% acceptance	84%	85%	85%	
No show	-	21	-	-
Presented	145	129	-	-

o By Topic

	Submitted	Accepted	Presented
01.00 - Heart failure care	48	43	41
02.00 - Health professional education	13	9	9
03.00 - Heart rhythm disorders and treatment	14	12	12
04.00 - Ischaemic heart disease and revascularisation techniques	12	8	6
05.00 - Patient perspective and psychosocial aspects	55	51	48
06.00 - Prevention	45	34	34
07.00 - Service development and innovation	13	12	11
Total	200	169	161

o Top 10 Country

	2013			2014		
	Submitted	Accepted	Presented	Submitted	Accepted	Presented
Sweden	21	19	19	36	34	31
Norway	2	2	2	22	20	20
Spain	25	18	17	17	11	10
United Kingdom	25	24	22	16	16	15
Denmark	6	5	5	15	15	14
Brazil	1	1	1	13	3	3
Russian Federation	7	3	1	7	5	5
Australia	1	1	0	5	5	5
Chile	0	0	0	5	5	5
Germany	5	5	5	5	5	5
Poland	7	7	7	5	5	5
Serbia	1	1	1	5	4	4
Greece	2	3	3	4	2	1
Ireland	3	3	3	4	3	3
Turkey	13	7	5	4	4	4

2.5 Membership

- 152 members were registered before the congress (10.41% of the CCNAP membership)
- 89 new members were created on site.
- Therefore the total number of CCNAP members who attended the congress was 241 (15.56 % of the CCNAP membership)
- The total number of active delegates being 450, the percentage of CCNAP members who attended the congress was finally 53.5%

Here is the breakdown of the **new members** onsite and their percentage of the total number of CCNAP members:

Norway	43	48%
Sweden	13	15%
Denmark	6	7%
Faroe Islands	4	4%
Croatia	4	4%
United Kingdom	3	3%
Italy	3	3%
United States of America	2	2%
Slovenia	2	2%
Switzerland	2	2%
Ireland	2	2%
Brazil	1	1%
Albania	1	1%
Chile	1	1%
Belgium	1	1%
Ukraine	1	1%

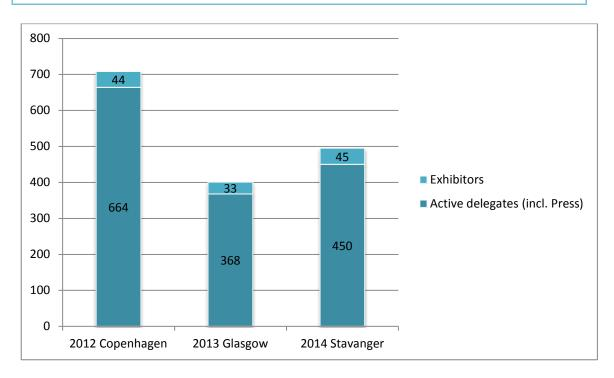
And here is a comparison with previous years of membership activity on the stand including membership applications onsite. The last line shows the percentage of of applications related to the total number of delegates.

Category	CCNAP11	CCNAP12	EHC2013	EHC2014
"Raise Your Profile" (%) before event ©	??	??	74%	?
Unique Persons My ESC Browser Logins Onsite	53	137	97	102
My ESC Browser Persons Onsite (%)	12%	21%	26%	23%
Participants	429	661	368	450
"Raise Your Profile" after event ©	305	478	303	382
"Raise Your Profile" (%) after event ☺	71%	72%	82%	85%
Emails	85%	82%	98%	94%
Profile	75%	75%	76%	72%
Membership Applications/Renewals Onsite	36	117	91	89
Membership Applications (%)	8%	18%	25%	20%

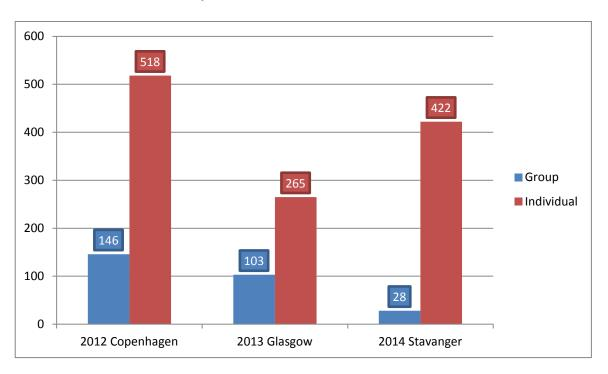
3. REGISTRATION & ATTENDANCE

3.1 Total attendance

	2012	2013	2014
Active delegates (incl Press)	664	368	450
Exhibitors	44	33	45
Total	708	401	495



3.1.1 Individual Vs Group attendees



3.2 By Country

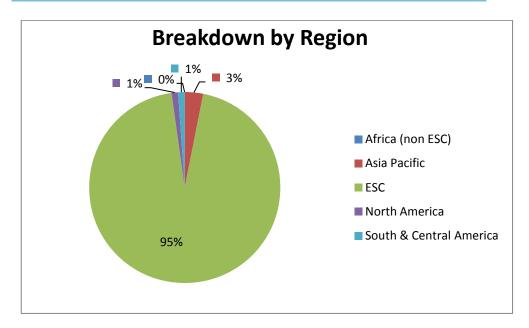
Country	2013	2014	%
Albania	0	3	0,67%
Armenia	0	0	0,00%
Australia	2	6	1,33%
Austria	3	2	0,44%
Barbados	0	0	0,00%
Belarus	0	0	0,00%
Belgium	2	5	1,11%
Bermuda	0	0	0,00%
Bosnia & Herzogovina	0	0	0,00%
Brazil	0	2	0,44%
Bulgaria	0	4	0,89%
Burkina Faso	1	0	0,00%
Canada	2	0	0,00%
Chile	0	3	0,67%
China	0	0	0,00%
Croatia	0	6	1,33%
Cyprus	1	0	0,00%
Czech Republic	0	0	0,00%
Democratic Republic of Congo	0	0	0,00%
Denmark	18	34	7,56%
Egypt	1	0	0,00%
Estonia	0	0	0,00%
Faroe Islands	0	7	1,56%
Finland	12	7	1,56%
France	5	1	0,22%
Germany	3	5	1,11%
Greece	4	5	1,11%
Hong Kong	0	0	0,00%
Hungary	0	0	0,00%
Iceland	1	0	0,00%
Iran	0	0	0,00%
Ireland	9	7	1,56%
Israel	0	0	0,00%
Italy	7	4	0,89%
Japan	1	3	0,67%
Jordan	1	2	0,44%
Korea, Republic of	0	1	0,44%
Latvia	4	8	1,78%
Lebanon	0	1	0,22%
Lithuania	0	0	0,00%
Luxembourg	0	0	0,00%
Malaysia	0	0	0,00%
Mali	0	0	0,00%
Malta	1	0	0,00%
Morocco	0	0	0,00%
IVIOIOCCO	U	U	0,00%

Netherlands	14	11	2,44%
New Zealand	2	1	0,22%
Nigeria	0	0	0,00%
Norway	14	214	47,56%
Poland	5	2	0,44%
Portugal	8	0	0,00%
Romania	0	1	0,22%
Russian Federation	1	2	0,44%
Saudia Arabia	4	1	0,22%
Serbia	0	1	0,22%
Slovak Republic	0	0	0,00%
Slovenia	0	2	0,44%
South Africa	2	0	0,00%
Spain	13	4	0,89%
Sweden	28	45	10,00%
Switzerland	9	7	1,56%
Tanzania	1	0	0,00%
Turkey	6	16	3,56%
Ukraine	12	1	0,22%
United Kingdom	161	21	4,67%
United States of America	10	5	1,11%

Rank	Country	2014	%
1	Norway	214	47,56%
2	Sweden	45	10,00%
3	Denmark	34	7,56%
4	United Kingdom	21	4,67%
5	Turkey	16	3,56%
6	Netherlands	11	2,44%
7	Latvia	8	1,78%
8	Faroe Islands	7	1,56%
9	Finland	7	1,56%
10	Ireland	7	1,56%

3.3 By Region

	2013	2014
Africa (non ESC)	4	0
Asia Pacific	10	14
ESC countries	342	426
North America	12	5
South & Central America	0	5
Total	368	450



4. INDUSTRY

4.1 Exhibitors

There were a total of **17 stands** at EuroHeartCare 2014:

List of S	ponsors
-----------	---------

Physio Control	A1
Zenicor	A2
Laerdal	A3
Bayer	A4
SAGE	A5
Stavanger University	B1
Axellus	B2
AstraZeneca	C1
British Journal of Cardiac Nursing	C2
NordicInfu Care AB	C3
Orion Pharma	E1
St Jude Medical	E2
ResMed	E3
Scan Medical	E4
Croatian Association of Cardiology Nurses	E5
Norwegian Association of Cardiovascular Nursing	D1
ESC CCNAP	D2

POSTER AREA D2 D1 C2 C3 B1 B2 A1 A2 A4 A5 A4 A5 E1 E2 E3 E4 From all other areas

4.2 Satellite symposia

No satellite Symposia.

5. ANNEXE - Post congress survey

5.1 Post congress survey

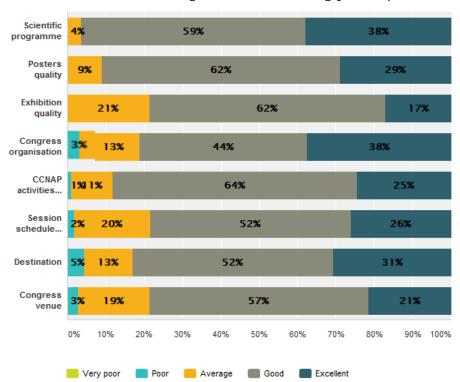
EuroHeartCare 2014: Post congress survey to participants

A post-congress survey was sent by email to collect data and develop this report based on delegates' expectations and experience at the event. This survey had already been carried out in previous years to allow compilation and comparison.

The post-congress survey was sent to 317 delegates participating at EuroHeartCare 2014 and **112** responded (35%) to this survey. This is a statistically significant sample. The survey was sent 5 days after the congress (11 April between 11 am to 3pm) and the majority of responses were given the day after the delegates received it.

Here are the answers:

1. Please rate the following in terms of fulfilling your expectations at EuroHeartCare:



2. Scientific content & Venue

	2013	2014
Scientific programme	82.7% "good" or "excellent"	97%"good" or "excellent"
Poster quality	79.5% "good" or "excellent"	91%"good" or "excellent"
Congress organisation	81%"good" or "excellent"	82%"good" or "excellent"
Congress venue	78% "good" or "excellent"	78%"good" or "excellent"

Respondent's comments:

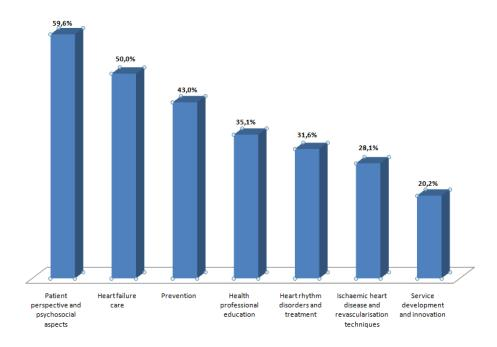
Scientific

Great quality speakers Great programme- hard to decide which sessions to attend Sessions need to be kept to time. Too many speakers were allowed to run over Excellent networking

The audience perceive improvements in the scientific programme quality (+14.3%) as well as in the poster quality (+11.5%) since last year. The level of satisfaction increased year on year which is a very good aspect to focus on in future promotion.

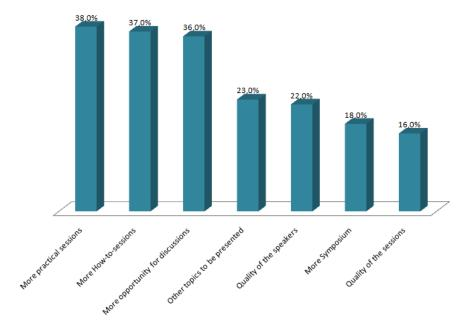
Regarding the general comments, we note that some materials were missing. This is because 450 bags were ordered as only 400 attendees were projected. The final number was 495 attendees which show the success of the event in Stavanger. Also, delegates noticed the high prices in Norway; this country has the fourth place worldwide Gross Domestic Product per capita.

- ⇒ The **programme and the poster' quality are the key elements** which influence the final registration decision. These essentials have to be presented in future communication to potential participants.
- 3. Which topics are of most interest to you?



Regarding the 2014 topics, 60% rated "Patient perspective and psychosocial aspects" as the most interesting followed with 50% for "Heart Failure". This is related to the congress scientific theme "heart and mind" which presents the most contemporary research on how CVD interacts with the mind and what interventions are most effective in tackling disorders in both areas. In addition, Heart failure is one of the main delegate's specialties (cf. profile analysis from registration).

4. How do you think the scientific content could be improved?

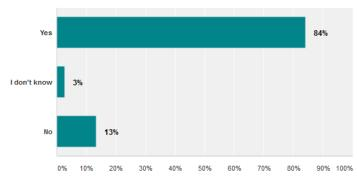


Delegates still want to see more practical sessions (38%) and more "how-to-sessions" (37%).

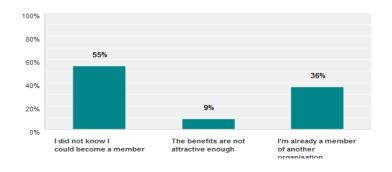
Before going further on the question 4 & 5, please be informed that 152 members were registered before the congress (10.41% of the CCNAP membership). An additional 89 new members applied on site.

When the question below is asked, we have to consider that new members 2014 responded "yes".

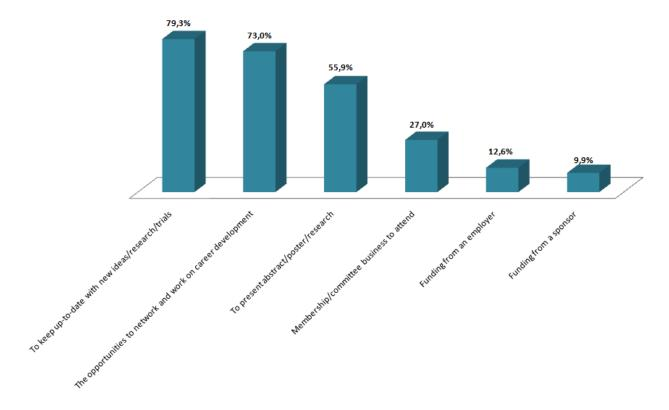
5. Are you a CCNAP member?



6. If no, please tell us why?

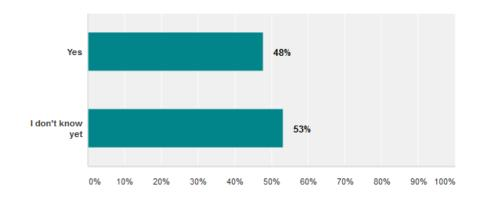


7. Which 3 factors were most important in your decision to attend the Congress this year?



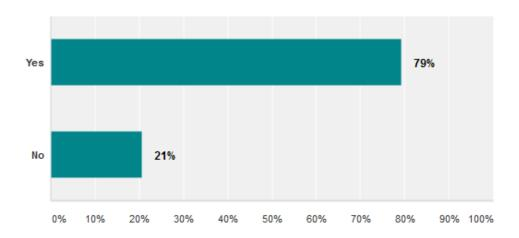
Three principal factors influence the delegate's final decision to attend the Congress: 1. New developments / new findings in the specialty; 2. the opportunities to network and to work on career development as well as the chance to present their research.

8. Next year, EuroHeartCare is going to Dubrovnik - Croatia from 8 to 9 May 2015, will you be joining us in this southern journey?



Almost half of the 2014 delegates expect to participate in the 2015 edition in Croatia (+29,7 % from 2013). This is a very positive element for next year as EuroHeartCare will go for the first time to a southern destination (2011: Copenhagen, 2012: Glasgow & 2013: Stavanger).

9. Would you help us circulate information for the 2015 edition?



It was decided to leverage the post congress survey use to promote future congress editions. It was successful as 79% of respondents said that they would help disseminate information for the 2015 edition (63 email addresses collected).

With this action, we would reach new targets (colleagues), new institutions (hospitals) & eventually new sponsors.

Special e-campaign giving easy congress information (promo kit for example) and demonstrating why EuroHeartCare is the congress to attend need to be scheduled.

10. What type of sessions would you like to attend at EuroHeartCare?

Arrhythmias (2)

Acute care

Adult Congenital

Cardiac surgery

Cardiogenic Shock

Cardiovascular

Chest pain in the ED multidisciplinary working

Educational, behavioral & devices issues

Guidelines prevention

Heart failure (10)

CVD prevention Self management promoting

behavior change

Innvoation congenital heart issues state of the art

sessions

Interventional

Genetics

Multidisciplinary rehabilitation

New technology

Novel, research and how it can be applied to clinical

practice

Nursing interventions (2)

Innovation of care/ integrated care

Patient education (3)

Patient and family perspective

Secondary prevention Coronary artery disease

Patient perspective and psychosocial aspects

Patients' perspective myocardial infarction coronary

Poster and abstract sessions

Prevention (2)

Procedural advancements

Provocative and stimulating sessions on issues

important to patient care and nursing practice

 $Psycho\mbox{-}social,\ patients\mbox{'perspective,}\ and$

interventions.

Rehabilitation/physical activity sessions and I really

liked the telemonitoring session this year, so I

would like to see the new technologies next year

Research presentations and clinical updates on management of common cardiovascular problems

Risk factor management Patiënts perspective

Rythm

Nurseeducation, patienteducation, GUCH

Hands-on practical sessions (2)

Symposium (4)

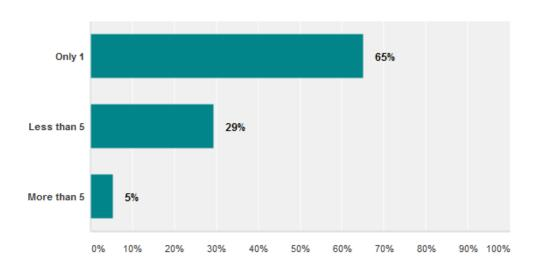
Symptom and symptom management.

Highlight palliative care in heart failure.

Delegates suggested two different ideas: type and topics (cf question 2: Which topics are of most interest to you?) and this was the same case last year.

Question 10 & 11, focus on notoriety as well as competitors.

11. How many congress(es) have you attended this year?



12. Which congress(es) did you attend?

Austrian nurse

Austrian MED

BCS congress June 2013

Brazilian congress of cardiology

Cardiostim

Congress for heart and lung physiotherapists in

Norway

CRT meeting 2014 Washington (3)

Eastern nursing research society

ESC (8)

Euopace 2013

European Congress of Cardiothoracic Surgery in

Milan in November

EuroPRevent (2)

Heart Failure congress (5)

Heart rhythm (2)

ICN Helsinki ACHD Symposium Cincinnati

INCA

Intensive care AEPC Congress

International Congress of Coronary Heart Disease International congress on clinical cardiovascular

genetics

Japanese circulation society

PCR

Russian and Ukrainian congresses.

SBK SHCC

SICP

SOCESP 2014 São Paulo

Swedish Cardiovascular spring meeting. Swiss national cardiology congress national

congresses

TAVI-symposium (Copenhagen in January)

TCT

65% of the audience only attended EuroHeartCare in 2014.

Below are the top 3 congresses attended by the audience excluding EuroHeartCare 2014:

- ESC Congress (with its offer to GP's and nurses: Track and special fee)
- Heart Failure (which is one of the audience specialty and its special registration fee)
- CRT meeting 2014 in USA (with its special symposium for nurses and technicians)

13. Please list two of your preferred journal/publication?

ACC

American journal of transplantation British Journal of Cardiac nursing

Cardiovascular Nursing American Heart Journal (2)

Critical Care Nursing

EJoCN Clinical Nursing studies

Enfermeria en cardiologia

EuroIntervention

EUROPACE

Cardiovascular Research

European Heart Journal - Acute Cardiovascular

Care (5)

European Heart Journal (6)

European Journal of Cardiovascular Nursing (50) European Journal of Cardiovascular Prevention &

Rehabilitation (5)

European journal of Heart Failure (17)

JACC Heart Rhythm JASE Circulation

JCVN European Journal of Cardiovascular Nursing

Heart and Lung (2)

JMIR BMC journals

Journal of Cardiovascular Nursing Circulation (4) Pain and symptom management Heart and lung

Palliative medicine

Patient education and counseling

Patient Education and Counseling Journal of Clinical

Nursing

Pharmacy journals

Sykepleien

Telemedicine Prohospital health care

The Lancet

Sources of information: Journals

The top 4 journals dominated are ESC journals.

European Journal of Cardiovascular Nursing (50); European journal of Heart Failure (17); European Heart Journal (6); European Heart Journal - Acute Cardiovascular Care (5)

14. Please list two of your preferred website?

BMJ nhi.i aacn.org LKS

achd-library.com/heart_pictures/diagram55.htm

cardiobg.com
Cardiology
Cardiosource

denheart.dk Enfermeria en cardiologia

escardio.org (37) heart.org (3)

heartdiseaseandpregnancy.com/heartfailurematters.org (3)

helsebiblioteket.no

HFSA hukms.hr IHF

incanursing.ie kunnskapssenteret.no

Ihl.no

nhi.no

Medscape (3) mestring.no national AG-KAP

National website cardiologists and cardiovascular

medicine
NEJM (2)
NICRN
NIHR
nvhvv.nl
PCRonline

pflegeexperten-herzinsuffizienz.de pharmacy and cardiac websites

Pub med (7)
Researchgate
scts.org
Swemed

The Heart and Lung Foundation

Sources of information: Websites

3 dominated websites: escardio.org, theheart.org and PubMed or Medscape.

The audience uses a wide range of other information sources: non ESC related printed newspapers as well as national website for cardiologists and cardiovascular medicine.

⇒ Even if ESC channels are widely used, establishing promotional agreement the other sources of information mentioned above is recommended (the offer could be a free banner on their website or sending documentation in order to improve our exposure to the right audience). Nursing/national cardiac societies which are a favourite and privileged communication channel are also recommended.

EuroHeartCare

ANNUAL CONGRESS OF THE COUNCIL ON CARDIOVASCULAR NURSING AND ALLIED PROFESSIONS



CROATIA CARE TO 14-15 JUNE 2015 CARE TO IMPLEMENT

KEY PIGURES: 16 sessions, 200 abstracts, 500 delegates
KEY DEADLINES: Abstract Submission - 1 November 2016
Early Registration fee - 16 March 2016, Late Registration fee - 18 April 2016



www.escardio.org/EuroHeartCare





