

EUROECHO 2010

Copenhagen - Denmark 08 -11 December 2010

Key4lead Information form



key4lead



Lead gathering opportunities

- Simple product to collect contact details during an event.
- Specially designed for :
 - ✓ Easily and quickly gathering a list of visitors to a booth, a symposium, or a sponsored session.
 - ✓ Qualifying the contact's information via « action code »
 Action code examples: to follow up immediately, is interested by , etc.

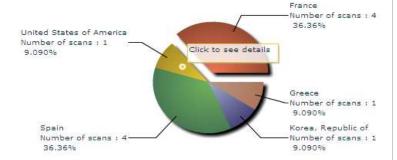
• The different steps:

- ☐ Before the event:
 - 1. Go to your account (or create your account) on key4events portal and place your order online.
 - 2. Assign each reader a name for easy identification.
 - 3. Configure your action codes for booth usage: (see the next page for more details).
- ☐ During the event:
 - 1. The sales staff should collect their badge readers which will be clearly identified at the badge reader desk
 - 2. On your booth, scan the badges of each participant or visitor,
 - 3. One or more action codes can be scanned to qualify more precisely the nature of the contact,
 - 4. At the end of each day, please go to the badge reader desk to download your scans
 - 5. Our team will upload the data every evening to your account
 - 6. From your account, you can download the full contacts details in a excel file or view aggregated statistics









Before the Event



How to customize your Action Codes?



At portal.key4events.com, please do the following:

- 1. Login to your account
- 2. Go to "key4lead" tab
- 3. On the left side, select the Event
- 4. Click on "add an action code sheet"
- 5. Fill in your actions codes (action, name of products etc...)
- 6. Create as many lists as you need
- 7. Save your action codes list(s)
- 8. Link a badge reader to a list
- 9. Print it (must be a laser printer)

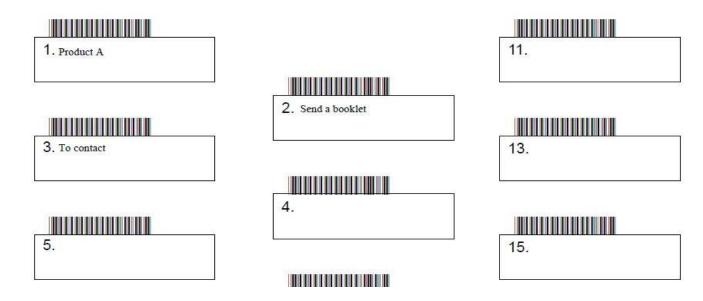
	Action codes sheet #4	
AC1	AC2	
AC3	AC4	
AC5	AC6	
AC7	ACB ACB	
AC9	AC10	
AC11	AC12	
AC13	AC14	
AC15	AC16	
AC17	AC18	
AC19	AC20	
AC21	AC22	
AC23	AC24	
AC25	AC26	
AC27	AC28	
AC29	AC30	
AC31	AC32	
AC33	AC34	
AC35	AC36	
AC37	AC38	
AC39	AC40	
	Save Reinit	

During the Event



How to use the badge reader on site

- Scan the badge of a visitor FIRST
- SECONDLY scan one or more Actions Codes if needed



- Scan the next visitor
- Etc.





How to retrieve your data?



At portal.key4events.com:

- 1. Login to your account
- 2. Go to "key4lead" tab
- 3. On the left side, select the Event
 - ✓ Download your data as an Excel file
 - ✓ View your statistics and reports
 - ✓ Filter your contacts in order to send e-mails



Home | Global | Graphics | Action codes

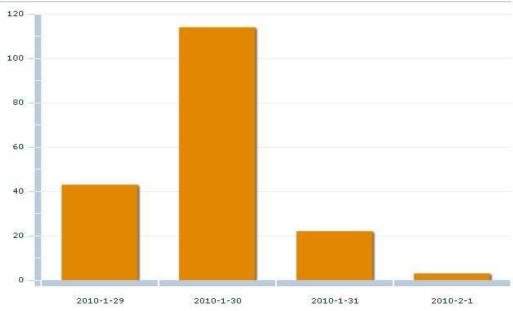




All scans

Global congress information

Day	Persons	Readers	Scans
1/29/2010	40	2	43
1/30/2010	108	2	114
1/31/2010	20	2	22
2/1/2010	3	2	3
2	171	2	182



Scans

key4events 1	key 4events 2
77	105

key4monitoring v1.2



key4monitoring v1.2

Influx Graphics Column ▼ Saturday January 30 2010 Friday January 29 2010 Saturday January 30 2010 16 Sunday January 31 2010 Monday February 01 2010 14 12 10 2 16h





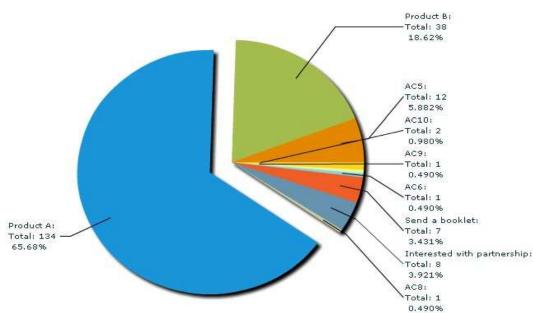


Home | Global | Graphics | Action codes



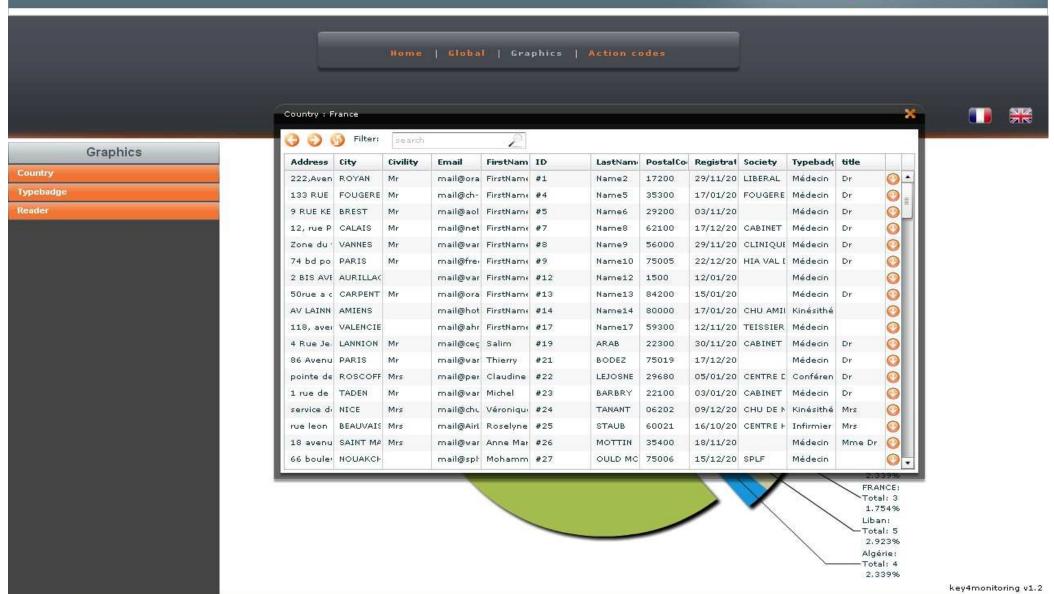


Action codes



AC1	AC10	AC2	АСЗ	AC4	AC5	AC6	AC8	AC9	Addn	Adres	Cede:	CellPl	City	Civilit	Count	Email	Fax	First	ID	LastN	Phon	Posta	Read	Read	Regis	Servi	Socie	Typel title	
	×		×	×		×	×	×						Mrs				FirstN	#0	Name			2010-	0032	07/01		VITAL	Expos	0 -
×									222,A				ROYA	Mr	Franc	mail@		FirstN	#1	Name		1720	2010-	0033	29/11		LIBER	Méda Prnito	oring vi









To place your order, please go to our platform and create your account on http://portal.key4events.com/event/euroecho?code=6dc07f

If you need any help, do not hesitate to contact us by mail at contact@key4events.com





FIRST BADGE READER with battery charger	290€ excl. VAT
ADDITIONAL BADGE READER with battery charger	120€ excl. VAT