ESC Asia with APSC & AFC

4-5 December 2020



www.escardio.org/escasia

#ESCardioAsia







Table of Contents

1.	GENERAL INFORMATION	3
1.1	Key Figures	3
1.2	PLATFORM AND FUNCTIONALITIES	3
2.	SCIENTIFIC PROGRAMMES	9
2.1.	SCIENTIFIC PROGRAMME OVERVIEW	9
2.2.	Schedule Overview	11
2.3.		
2.4.	Online Programme Attendance	14
3.	ATTENDANCE & PARTICIPATION STATISTICS	15
3.1.	REGISTERED DELEGATES	15
3.2.	EVENT ATTENDEES	
4.	ANALYTICS	18
4.1.	LIVE EVENT	18
4.2.	On demand	21
5.	INDUSTRY	23
5.1.	Industry Participation 2020	23
5.2.	INDUSTRY PARTICIPATION 2020 EDITION COMPARED TO 2019	23
6.	COMMUNICATION & MARKETING	23
6.1.	LAUNCHING ESC ASIA WITH APSC & AFC 2020	23
6.2.	PROMOTING ESC ASIA WITH APSC & AFC 2020	25
6.3.	DURING CONGRESS: DRIVING PARTICIPATION	25
6.4.	SOCIAL MEDIA: ENGAGING COMMUNITY	25
6.5.	ESC Media	30
6.6.	Interludes	31

1. General Information

1.1 Key Figures

4,664 Participants Registered

- O **107** participating countries
- O 56% of registrations from those under age 40
- o 16,6% of registrations were new contacts

1,580 Logged-In Users

From 4 to 5 December (congress days)

O 1,487 delegates logged-in

From 6 December to 5 January 2021 (post congress)

- o 430 delegates logged-in (congress platform & ESC 365) to watched 1,179 resources
- o 1,214 watched on APSC & AFC channel

Scientific Contribution

- 15 Scientific and Educational Programme Sessions
- 42 faculties in the Programme
- 239 abstracts selected
- 58 clinical cases submitted / 4 accepted

6 Industry Sessions

Analytics

- O 33% of delegates attended both days of the event
- O Delegates spent 100:30 min watching live content
- O Delegates spent 10:27 min watching on demand content

1.2 Platform and Functionalities

Interactivity

Each session was programmed with times, in the corresponding day of the event.

Pigeonhole allowed us to create two types of interaction:

- The Chat that we used for pre-recorded sessions. During the presentations, participants were able to ask questions and share comments with the entire audience. For some sessions, speakers were connected to answer and bring their expertise.
- The Q&A, which was set up for the live sessions, gave participants the opportunity to ask their questions to the speakers. These questions, only visible by their authors, were later forwarded to the host of the session. These were then addressed during the discussion part of the presentation.

During the event, the role of the ESC staff in charge of this tool was to make sure the programming times in the system were coherent with what was going on on the event platform. Thus, if the presentation lasted longer or shorter than expected, the tool allowed us to change chat or Q&A start or end time of a relevant session.

During the Live Q&A

Saturday 4 December	
Name	Questions
2020 ESC Guidelines on Non-ST-Segment Elevation Acute Coronary Syndromes	8
Trial Focus - EMPEROR-Reduced	10
AstraZeneca - Submit your questions	7
2020 ESC Guidelines on Atrial Fibrillation	12
BI SPAF Symposia Q and A	3
Servier Symposium : Ask your questions	12

Sunday 5 December	
Name	Questions
2020 ESC Guidelines on Sports Cardiology and Exercise in Patients with Cardiovascular Disease	7
Trial Focus - DAPA-CKD	6
Boehringer Ingelheim Symposium	8
Trial Focus - Explorer HCM	9
AstraZeneca - Submit your questions	5
Servier Symposium - Ask your questions now	8

During the Forum

Saturday 4 December		
Name	Questions	
COVID and Cardiovascular Diseases	6	
Should we give colchicine to all coronary patients?	3	
Update on lipid management and new therapeutic options PCSK9	6	

Sunday 5 December	
Name	Questions
Latest Trials in Asia	4
New therapies in heart failure with reduced ejection fraction: For whom and When?	8
Young Cardiologists Clinical Case Competition	6

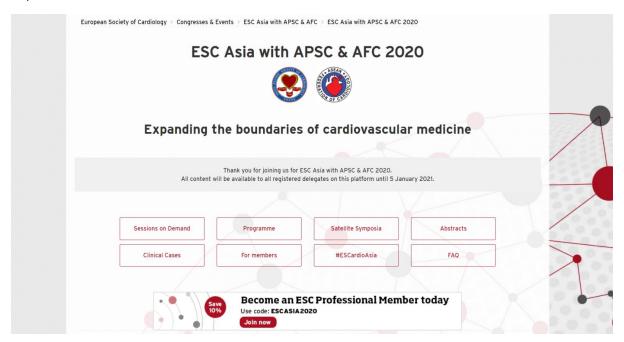
<u>Platform</u>

Here are a few screenshots which were taken during the event.

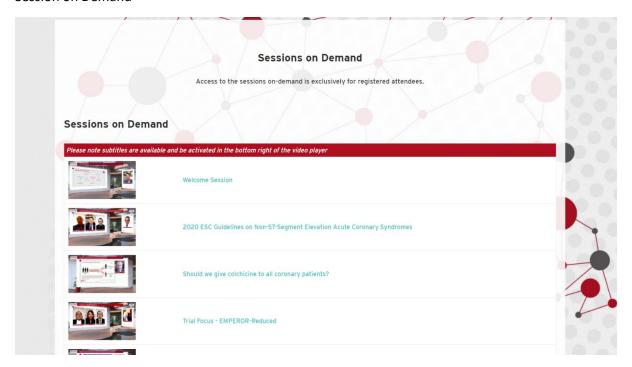




Top of the Platform



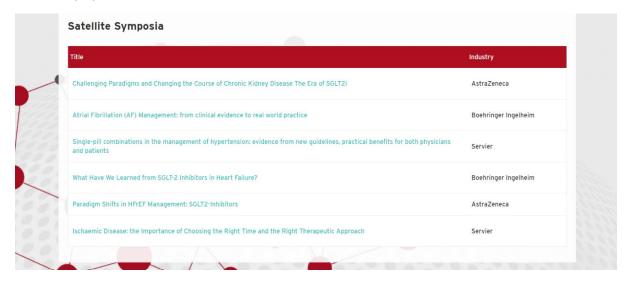
Session on Demand



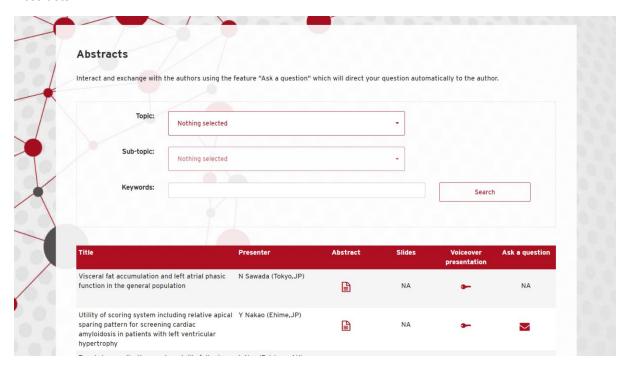
Programme




Satellite Symposia



Abstracts



Clinical Cases



Social Media wall



2. Scientific Programmes

2.1. Scientific Programme Overview

Educational and Scientific Programme - Session Type

Does not include Industry Sessions (N=6)

Session types / Session Titles	Total
Debate Session	2
New therapies in heart failure with reduced ejection fraction: For whom and when?	
Should we give colchicine to all coronary patients?	
Guidelines in Practice	3
2020 ESC Guidelines on Atrial Fibrillation	
2020 ESC Guidelines on Non-ST-Segment Elevation Acute Coronary Syndromes	
2020 ESC Guidelines on Sports Cardiology and Exercise in Patients with Cardiovascular Disease	
Late-Breaking Science	1
Latest Trials in Asia	
Abstract Programme	1
Abstracts from Asia-Pacific from ESC Congress: The Digital Experience	
Special Event	2
Closing Session	
Welcome address	
Award Session	1
Young Cardiologists Clinical Case Competition	
Special Session	2
COVID and Cardiovascular Diseases	
Update on lipid management and new therapeutic options PCSK9	
Trial Focus	3
Trial Focus - DAPA-CKD	
Trial Focus - EMPEROR-Reduced	
Trial Focus - Explorer HCM	
Grand Total	15

Session Content Management (Content Capture)

Session Format	Total
Pre-Recorded	7
Welcome address	
New therapies in heart failure with reduced ejection fraction: For whom and when?	
Should we give colchicine to all coronary patients?	
Young Cardiologists Clinical Case Competition	
COVID and Cardiovascular Diseases	
Update on lipid management and new therapeutic options PCSK9	
Latest Trials in Asia	

Live Sessions	7
2020 ESC Guidelines on Atrial Fibrillation	
2020 ESC Guidelines on Non-ST-Segment Elevation Acute Coronary Syndromes	
2020 ESC Guidelines on Sports Cardiology and Exercise in Patients with Cardiovascular Disease	
Trial Focus - DAPA-CKD	
Trial Focus - EMPEROR-Reduced	
Trial Focus - Explorer HCM	
Closing Session	
On Demand Platform - Abstract Programme	1
Abstracts from Asia-Pacific from ESC Congress	
Grand Total	15

Abstract and Clinical Case Programme Composition

• Abstract Programme

Based on Scientific Merit and Regional Origin, a selection of the top score abstracts presented during ESC Congress 2020 – The Digital Experience were selected to be featured as "encore" presentations during ESC ASIA with APSC & AFC.

A total of 239 abstracts were selected. Abstracts were featured on the online congress platform.

Overview per country represented

Country	Number of abstract selected
China	40
Japan	36
Korea (Republic of)	29
Taiwan	28
Australia	24
Thailand	15
New Zealand	10
India	10
Singapore	9
Iran (Islamic Republic of)	7
Saudi Arabia	6
Indonesia	6

Country	Number of abstract selected
Malaysia	4
Hong Kong	4
Philippines	3
Jordan	2
Uzbekistan	1
United States of America	1
United Arab Emirates	1
Pakistan	1
Mongolia	1
Kazakhstan	1
Grand Total	239

Clinical Cases

A Call for Clinical Cases was launched – open to young clinicians BELOW 40. 58 Submissions were received, 4 cases were selected for presentation in the Young Cardiologists Clinical Case Competition. The 4 finalists received an award certificate. The Winner, Dr John Lee (Chadstone, Australia), will receive a FREE Registration for ESC Congress 2021. The 1st Runner Up, Dr Senthil Raj Thangasami (Chennai, India) will receive a Free Registration for ESC Asia with APSC & AFC 2021.

Only 1 session during the event but 13 cases have been selected to be featured on the online congress platform and published on the ESC Clinical Case Gallery.

1 case amongst the top rated will be offered a free publication in the European Heart Journal-Case Reports.

Overview of submitted Clinical Cases by Country

Country	Number of case submissions
Australia	2
Brunei Darussalam	1
Cambodia	2
China	3
India	14
Indonesia	7
Malaysia	4
Myanmar	1
Pakistan	2
Philippines	11
Portugal	2
Singapore	1
Thailand	2
United Kingdom of Great Britain and Northern Ireland	6
Grand Total	58

2.2. Schedule Overview

Schedule / Session Title	Start Time (SGT)
Thursday 02 December	
Abstract Programme available	
Friday 04 December	
Welcome address	15:00:00
2020 ESC Guidelines on Non-ST-Segment Elevation Acute Coronary	15:15:00
Syndromes	
Should we give colchicine to all coronary patients?	15:50:00
Trial Focus - EMPEROR-Reduced	16:25:00
2020 ESC Guidelines on Atrial Fibrillation	17:35:00
Update on lipid management and new therapeutic options PCSK9	18:45:00
COVID and Cardiovascular Diseases	20:10:00

Saturday 05 December	
2020 ESC Guidelines on Sports Cardiology and Exercise in Patients with	15:05:00
Cardiovascular Disease	
New therapies in heart failure with reduced ejection fraction: For whom	15:40:00
and when?	
Trial Focus - DAPA-CKD	16:15:00
Trial Focus - Explorer HCM	17:25:00
Latest Trials in Asia	18:35:00
Young Cardiologists Clinical Case Competition	20:00:00
Closing Session	20:45:00

2.3. Contributors Overview

There was a total of 260 active participants in the programme -31 countries represented with 303 roles.

Role	Number of Contributor Roles	Number of Faculty
Chairperson	14	
Discussant	6	42
Judge Abstract	3	42
Speaker	37	
Oral Abstract Presenter	4	
Presenter	239	
Grand Total	303	

The Discussant role in the above table represents faculty who were officially included in the session as discussants – but both the Host and Speakers were active contributors in the discussion panel.

Country representation for the Abstract Presenters

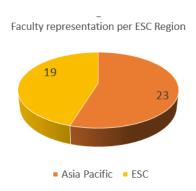
Country	# Abstract Presenters
Australia	23
China	34
Hong Kong	4
India	11
Indonesia	6
Iran (Islamic Republic of)	5
Japan	35
Jordan	2
Kazakhstan	1
Korea (Republic of)	25
Malaysia	4
Mongolia	1

Myanmar	1
New Zealand	7
Pakistan	1
Philippines	3
Saudi Arabia	5
Singapore	9
Taiwan	22
Thailand	16
United Arab Emirates	1
United States of America	1
Uzbekistan	1
Grand Total	218

Include best abstracts from ESC Congress: The Digital Experience, invited to present again at ESC ASIA for additional visibility and recognition of the excellence of their presentation (N=239)

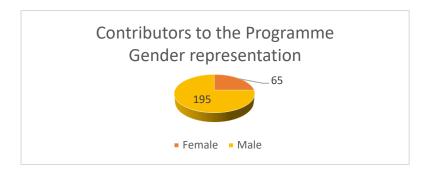
Country and Region representation for Faculty Members

Country	# Faculty
Australia	2
Brunei Darussalam	1
France	5
Germany	3
Hong Kong	1
Indonesia	1
Italy	1
Japan	4
Korea (Republic of)	1
Malaysia	2
Netherlands (The)	3
Serbia	1
Singapore	9
Switzerland	1
Thailand	1
United Arab Emirates	1
United Kingdom of Great Britain &	
Northern Ireland	5
Grand Total	42



<u>Contributors to the Programme - Gender representation</u>

Female (Faculty and Abstract presenters included) only represents 25% of the contributors to the programme



2.4. Online Programme Attendance

<u>Attendance – Sessions listed by the number of Unique Viewers</u>

Date	Session Title	Unique Viewers
04-Dec	Single-pill combinations in the management of hypertension - Sponsored by Servier	467
05-Dec	Trial Focus - DAPA-CKD	441
05-Dec	New therapies in heart failure with reduced ejection fraction: For whom and When?	430
05-Dec	Ischemic disease: the importance of choosing the right time and the right therapeutic approach - Sponsored by Servier	414
04-Dec	Challenging Paradigms and Changing the Course of Chronic Kidney Disease The Era of SGLT2i - Sponsored by AstraZeneca	405
05-Dec	What have we learned from SGLT-2 inhibitors in heart failure? Sponsored by Behringer Ingelheim	404
05-Dec	Trial Focus - Explorer HCM	399
04-Dec	Trial Focus - EMPEROR-Reduced	391
05-Dec	Paradigm shifts in HFrEF management: SGLT2-Inhibitors -Sponsored by AstraZeneca	388
04-Dec	2020 ESC Guidelines on Atrial Fibrillation	385
05-Dec	Latest Trials in Asia	376
04-Dec	Atrial Fibrillation (AF) Management: from clinical evidence to real world practice - Sponsored by Behringer Ingelheim	372
04-Dec	Should we give colchicine to all coronary patients? 34 minutes	356
04-Dec	"Update on lipid management and new therapeutic options PCSK9	351
05-Dec	2020 ESC Guidelines on Sports Cardiology and Exercise in Patients with Cardiovascular Disease	343
05-Dec	Young Cardiologists Clinical Case Competition	314
04-Dec	COVID and Cardiovascular Diseases	305
04-Dec	2020 ESC Guidelines on Non-ST-Segment Elevation Acute Coronary Syndromes	301
04-Dec	Welcome address	216
05-Dec	Closing Session	200

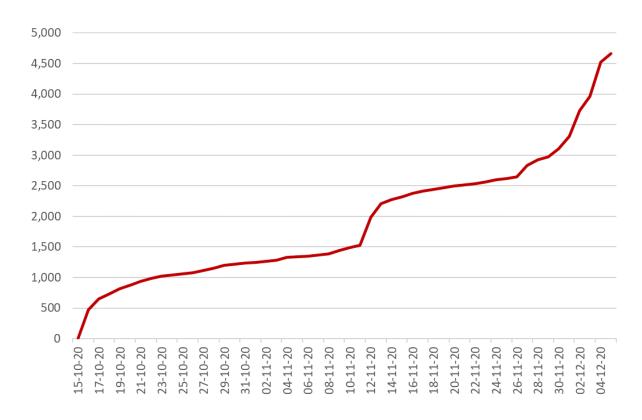
3. Attendance & Participation Statistics

3.1. Registered delegates

It was compulsory to register through a My ESC account to attend the 'live' events, and to access content on demand throughout the congress and until 5 January 2021. Users registered via their existing My ESC account or were required to create a new one.

Registration was free and opened on 15 October. It remained open until 5 December.

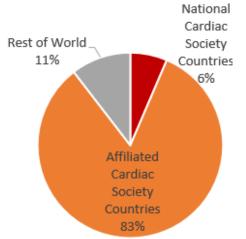
There were **4,664** registrations from **107** countries. 696 of these registered during the congress dates.

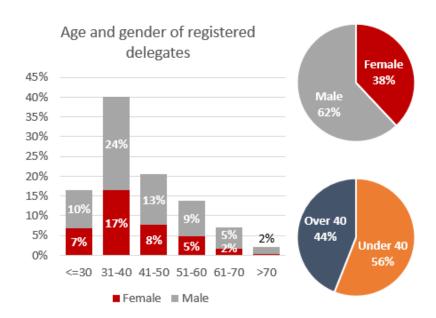




Country	Registered	% of total
Malaysia	605	13.0%
India	528	11.3%
Philippines	467	10.0%
Indonesia	439	9.4%
Singapore	271	5.8%
Australia	260	5.6%
Myanmar	250	5.4%
Japan	215	4.6%
Bangladesh	189	4.1%
Pakistan	177	3.8%

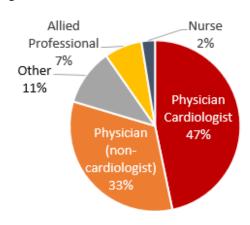
The top 10 countries of registered delegates below account for 72.9% of all delegate countries





The table below shows the main profession of registered delegates

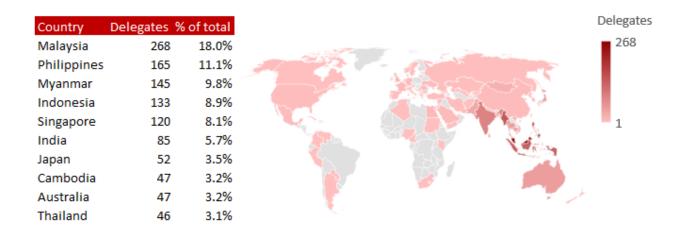
Profession	Delegates	% of total
Physician Cardiologist	2175	46.6%
Physician (non-cardiologist)	1531	32.8%
Other	497	10.7%
Allied Professional	333	7.1%
Nurse	119	2.6%



3.2. Event attendees

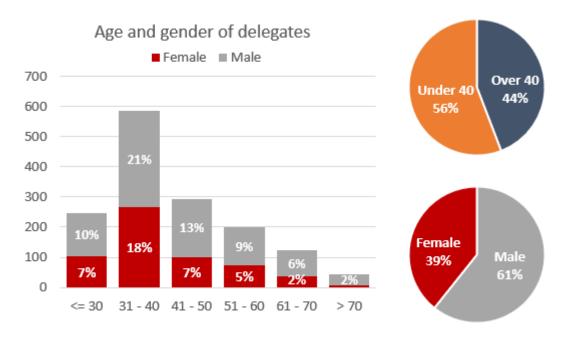
1,487 delegates (31.8% of total registered delegates) from 82 countries logged on to the congress platform during the congress dates and watched live and/or on-demand sessions.

4 December: 997 delegates5 December: 988 delegates



These top 10 countries account for **74.5%** of all event attendees **76.4%** of delegates came from ACS countries, with **7.8%** of delegates coming from NCS countries.

The profile of attendees is essentially the same as those who registered, with 56% of attendees under 40 years of age, and 61% male



The table below shows the profession and stage in career of event attendees

	Student	In training	Practicing	Retired	Gran	d Total
Physician Cardiologist	17	119	503	10	649	43.7%
Physician (non-cardiologist)	25	87	395	7	514	34.6%
Other	67	31	92	3	193	13.0%
Allied Professional	7	11	89		107	7.2%
Nurse	2	1	19		22	1.5%
Grand Total	118	249	1098	20		
Grand Total	7.9%	16.8%	73.9%	1.3%		

The table below shows the place of work of event attendees. <u>Note</u>: an attendee can have more than one place of work.

Place of work	Delegates	% of total
Healthcare - Hospital	995	66.9%
Healthcare - Private Practice	386	26.0%
Research Institution - University	218	14.7%
Industry	173	11.6%
Administration and Government	110	7.4%
Research Institution - Non-University	52	3.5%
Insurance	8	0.5%

4. Analytics

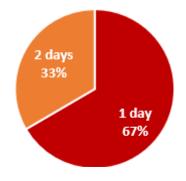
4.1. Live Event

1,487 delegates logged onto the platform on the 4^{th} and 5^{th} December 2020 to watch live and/or on demand content.

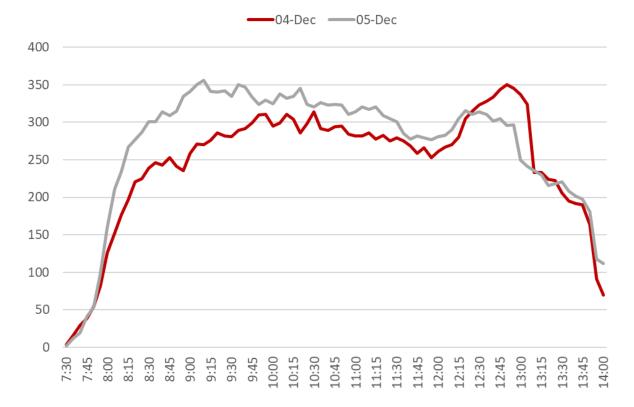
1,422 delegates watched live content across the 2 days of the Congress

33% of delegates attended both days of the event.

	4th December	5th December
Total live event attendees	960	938
Peak simultaneous viewers	350	356

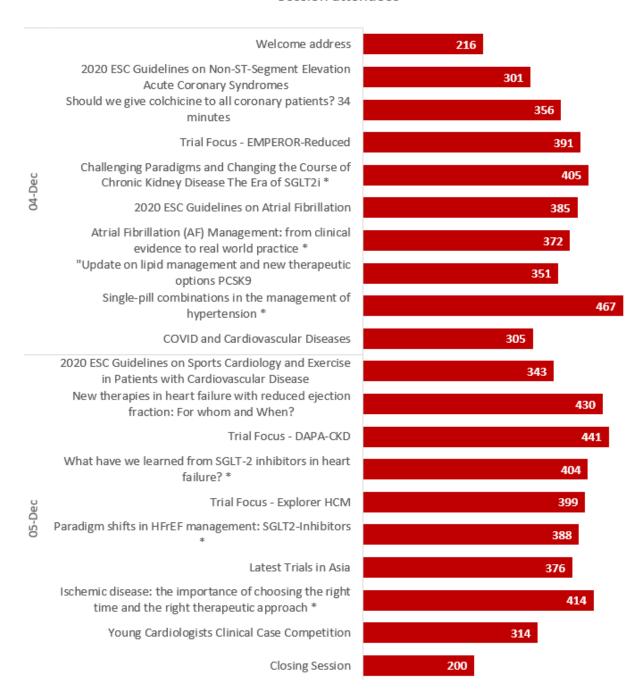


Unique viewers - Live programme



'Single-pill combinations in the management of hypertension' had the highest number of live attendees with 467 delegates logging on to watch during the course of the broadcast.

Session attendees



Note: Sessions with an asterisk (*) above are industry sponsored sessions

100m 30s - The average time delegates spent watching live content

21 mins – the average amount of time delegates spent watching on-demand content (on the congress days)

4:06

04-Dec

Average length of time viewing content
Average view duration / delegate (mins)

Live Sessions On demand

109:45

92:15

16:54

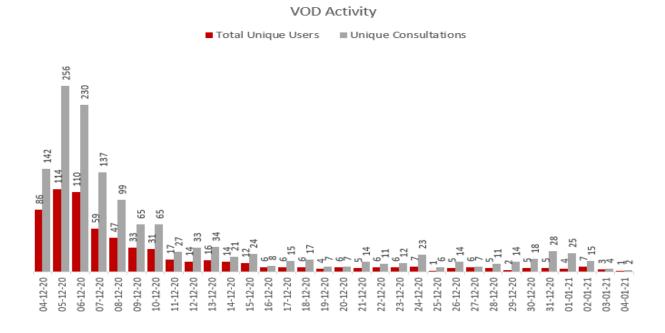
05-Dec

4.2. On demand

Congress Platform & ESC 365

From 4th December 2020 to 4th January 2021 content was available for on-demand access on both the Congress platform and ESC 365.

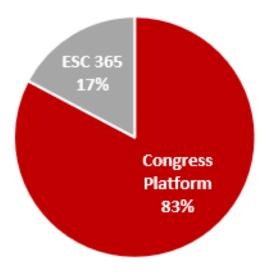
In total, 430 delegates accessed 1,179 resources on the Congress platform and/or ESC 365.



Congress platform: **372** users consulted **1,113** resources on the congress platform.

ESC 365: **79** users accessed **232** resources on ESC 365 83% of all on-demand consultations for ESC Asia were made on the Congress platform.

The average time spent viewing on-demand content was 10:27



APSC & AFC Channel

1,214 total views (**481** Youtube / **733** Facebook)

	Date	•	Youtube views	Facebook Views
1	December 4, 2020	Welcome Address	32	166
2	11)0comhor /1 /11/11	2020 ESC Guidelines on Non-ST-Segment Elevation Acute Coronary Syndromes	106	28
3				133
4	December 5, 2020	New Therapies in Heart Failure with Reduced Ejection Fraction: for whom? when?	61	92
5	December 5, 2020	ESC Asia 2020 Award Session	19	22
6	December 5, 2020	COVID and Cardiovascular Diseases	41	191
7	December 5, 2020	Latest Late-Breaking Trials in Asia	26	23
8	December 5, 2020	2020 ESC Guidelines on Sports Cardiology and Exercise in Patients with Cardiovascular Disease.		48
9	December 5, 2020	ESC Asia 2020 Closing Session	19	30

5. Industry

5.1. Industry Participation 2020

AstraZeneca Singapore	Satellite Symposia 30'				
	Friday 10:00 - 10:30 CET (17:00 - 17:30 SGT)				
	Satellite Symposia 30'				
	Saturday 11:00 - 11:30 CET (18:00 - 18:30 SGT)				
Boehringer Ingelheim	Package "Silver" 30' (Satellite 30' + Banner				
Singapore	position 3 + event eBlast)				
	Satellite Symposia 30'				
	Friday 11:10 - 11:40 CET (18:10 - 18:40 SGT)				
Servier Affaires Medicales	Package "Silver" 45' (Satellite 45' + Interlude +				
	event eBlast)				
	Package "Silver" 45' (Satellite 45' + Interlude +				
	event eBlast)				

5.2. Industry participation 2020 edition compared to 2019

ESC Asia with APSC & AFC 2020	6
Sponsored Session	3
Package	3

ESC Asia with APSC & AFC 2019	15
Exhibition	7
Sponsored Session	4
Sponsorship	3
Package	1

6. Communication & Marketing

6.1. Launching ESC Asia with APSC & AFC 2020

The official communication cycle began mid-October once it was decided that the congress would be online and free.

The first objective was to create awareness in the region around the congress and have participants save the date.

The first phase of communication was then to deploy promotional elements on ESC, APSC and AFC websites, the launch of the first e campaign supported by a promotional video disseminated though our social media website.



- Dedicated e campaign: <u>16 October</u> <u>Save the Dates</u>
- My ESC News feature: <u>21 October</u> <u>Save the dates</u>
- Promotion on ESC website and on APSC & AFC websites
- Production and dissemination of <u>promotional video</u>
- At the end of <u>October 2020</u> it was decided to add open a call for science for the young
 presenter competition. Dedicated communications were launched to get submitters for
 this call and indirectly new registrations.
- E campaign: <u>22 October</u> <u>Young presenters competition</u>
- Promotion campaign on the partners social media channels

6.2. Promoting ESC ASIA with APSC & AFC 2020

Phase two of the communication plan was focused on a registration call across all our communication channels.

- Dedicated e campaigns:
 - o 22 October Young presenters competition
 - o 12 November Highlights of the programme, dates and times
 - o 27 November One week to go
 - o 3 December It starts tomorrow
- Feature in ACS newsletter:
 - o 30 October ACS Presidents NL
- My ESC News feature: 25 November Promotion
- Features in the APSC and AFC members communication channels

6.3. During Congress: Driving Participation

A series of dedicated e campaign were planned to support the momentum of the event and were backed with a social media team of Twitter Ambassadors.

- Dedicated e campaigns:
 - 4 December Registered
 - 4 December Non Registered
 - 5 December <u>Connect now Registered</u>
 - 5 December Thank you for Joining Registered

6.4. Social Media: Engaging Community

SoMe campaign on Facebook, Twitter, LinkedIn, Instagram (except in China) with #ESCARDIOASIA—official hashtag supported by official Twitter Ambassadors.

• Step 1: promotion and call for registration

All the monitoring data are as of 14 December 2020

Facebook

• Reach: The number of people who had your Page's post enter their screen. Posts include statuses, photos, links, videos and more. (Unique Users)

• **Engagement**: The number of unique people who engaged in certain ways with your Page post, for example by commenting on, liking, sharing, or clicking upon particular elements of the post. (Unique Users)

Linkedin

- Impressions (Views when the update is at least 50% on screen for at least 300ms or when it is clicked, whichever comes first)
- Reactions (total number of reactions on all your updates)

Twitter

- Impressions (nb of times users saw the tweet)
- Engagement (total nb of times users interacted with the tweet, click on links, #, visuals, replies, like, RT)

23 October

The promotional video has been used to have a strong impact in Social Media.



Facebook

Reach: 7,837 / Engagement: 166 Link Click: 12 / Views: 1,278

Linkedin

Impressions: 4,917 / Reactions: 33

Clicks: 32 / Views: 940

Twitter

Impressions: 11,550 / Engagements: 221

Link clicks: 19 / Views: 1,591

Instagram

Impressions 10,033 / Website clicks 6

Profile visit 24

26 November

Use of the animated logo and engage the community with the programme available. 2 links in one post to inform for scientific purpose but to keep promoting registration.

Facebook				
Reach: 6,597 / Engagement: 251				
Link Click: 115 / Views: 1,269				
Linkedin				
Impressions: 4,524 / Reactions: 31				
Clicks: 59 : Views: 622				



Twitter

Impressions: 23,610 / Engagements: 166

Link clicks: 31: Views: 1,915

2 December

Social Media Ambassador announcement on Twitter and call for registration



Twitter

Impressions: 45,388 Engagements: 406 Link clicks: 28 Views: 3,418

3 December

Just the day before the event, last promotional post. As Facebook and Twitter are the main channels, we focus our attention on these 2

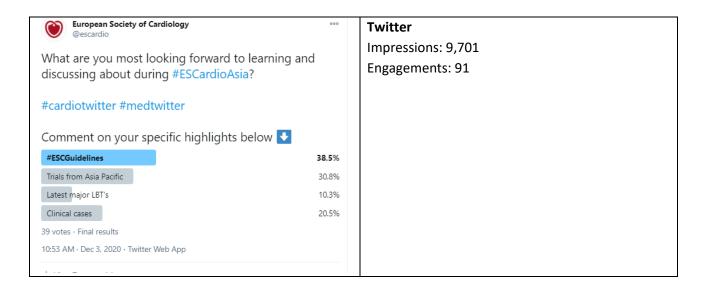


Facebook

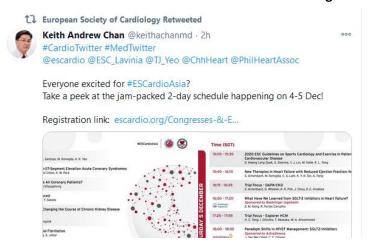
Reach: 6,246 Engagement: 94 Link Click: 27 Views: 1,028

Twitter

Impressions: 11,549 Engagements: 223 Link clicks: 38 Views: 665 On the same day, starting to engage with the community on the content of the programme and trigger the attention



Support from dedicated Social Media Ambassadors to call for registration before the event







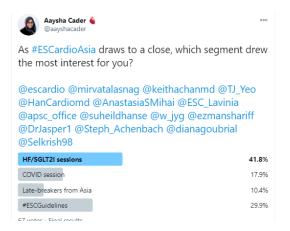


• Step 2: Live coverage of #ESCardioAsia

As mentioned by the Social Media Ambassadors, Facebook is an important platform still widely used in Asia for scientific content dissemination. To tailor our activities to the local practice, the ambassadors also spread the science in Facebook:



Till the end, the Social Media Ambassadors did their best to provide a unique live coverage of this event by providing attractive tweets using thread, polls. They did a massive job and team effort.



On the ESC side, the priorities were to moderate the Social Media wall and retweet the Ambassadors to expand the reach of their posts whenever relevant.



6.5. ESC Media

A media alert was published on the 20 November across usual press channels and tweeted on @Escardionews <u>ESC Asia with APSC & AFC: the hottest cardiovascular science from an Asian perspective</u>

6.6. Interludes

Between scientific sessions and at the beginning and at the end of the programme, promotional videos (or transition slides) were used to entertain the audience.

Code	Video title	Video	Friday	Saturday	TOTAL views
		duration			
INT_ESC1	Pocket Guideline App	00:00:54		282	282
INT_ESC2	ESC Journal family	00:00:47		581	581
INT_ESC3	EORP	00:01:01	411	432	843
INT_ESC4	ESC – Here to help	00:00:37	396	515	911
INT_ESC5	ESC Pro membership (join)	00:00:46	408	580	988
INT_ESC6	Education (webinar, elearning,)	00:00:44	234	528	762
INT_ESC7	ESC 365	00:00:39	511	417	928
INT_ESC8	Community	00:02:07	291	303	594
INT_ESC9	Young	00:00:38	248	492	740
INT_PART1	APSC CME Webinar	00:00:34		434	434
INT_PART2	APSC Congresses	00:00:34	416		416
INT_PART3	APSC Consensus Meetings	00:00:34	421	432	853
INT_PART4	APSC Emerging Leaders	00:00:34		295	295
INT_PART5	AFC	00:01:14	412	541	953
INT_IND1	SERVIER - Friday	00:03:36	259		259
INT_IND2	SERVIER - Saturday	00:03:36		345	345
COUNTD	D-Day count down	00:05:00	90	167	257
INTRO1	Welcome to ESC Asia with APSC & AFC	00:00:35	89		89
INTRO2	Guidelines in Practice	00:00:43	351	152	503
INTRO3	Special Session	00:00:27	499	535	1,034
INTRO4	Award Session	00:00:37		226	226
OUTRO1	ESC Asia Promo Closing Animation	00:00:14	603	595	1,198
OUTRO2	Award Results	00:00:23		195	195
DISC1	INDUSTRY CLOSE disclaimer_v2_0013	00:00:13	530	517	1,047
TranS1	ESCAsia-2020 Visual Slide	N/A	617	630	1,247
TranS2	ESCAsia-2020 Join tomorrow	N/A	201		201
TranS3	ESCAsia-2020 THANK YOU + Access resources	N/A		127	127
Trans4	ESC Asia-2020 - Promo 2021 congress	N/A		192	192

End of the Report