## ESC CONGRESS 2012




# GERMANY

#### 25-29 AUGUST









**ESC CONGRESS 2012 – INDUSTRY SITE VISIT** 

**11 OCTOBER 2011** 





### HCP MEDIA INNOVATIVE RECOGNISED EXPERT CVD COMMUNITY COMPLIANT LEGISLATORS LEGITIMATE REFERENCE EUROPEAN SOCIETY OF CARDIOLOGY®

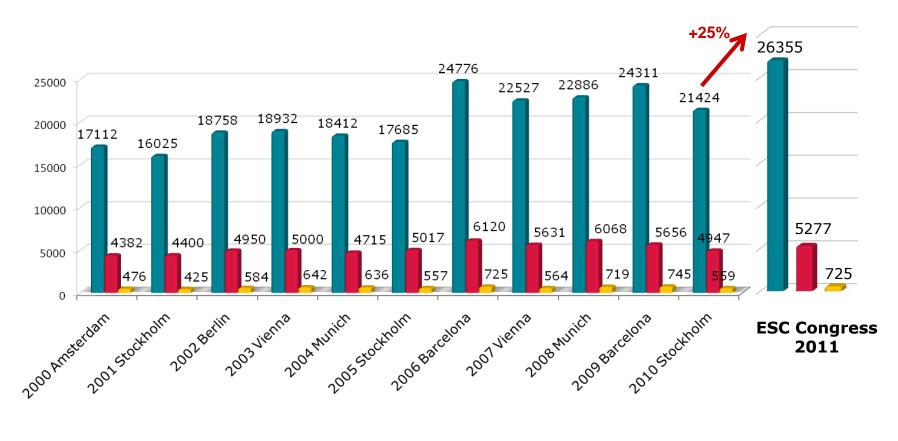
# DOI GLOBAL UNIQUE PLATFORM



**ESC CONGRESS 2012 – INDUSTRY SITE VISIT** 



#### Total participation at ESC Congress 2011 32 897



Physicians Exhibitors

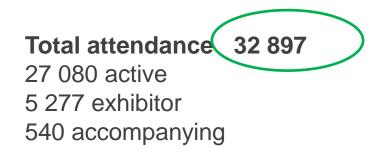
rs 🗧 🎽 Press



#### ESC CONGRESS 2012 – INDUSTRY SITE VISIT

**11 OCTOBER 2011** 





#### **Previous Congresses**





#### ESC CONGRESS 2012 – INDUSTRY SITE VISIT



## Active Participants 2006 - 2011

Congress	Number	% of total
ESC Congress 2011	27 109	82%
ESC Congress 2010	21 959	80%
ESC Congress 2009	25 043	80%
ESC Congress 2008	23 553	78%
ESC Congress 2007	23 079	78%
WCC Congress 2006	25 481	78%



**ESC CONGRESS 2012 – INDUSTRY SITE VISIT** 

**11 OCTOBER 2011** 



## 2012 Groups v Individuals 2006 - 2011

Congress	Group	Individual
ESC Congress 2011	52.5%	45.5%
ESC Congress 2010	57%	43%
ESC Congress 2009	60%	40%
ESC Congress 2008	61%	39%
ESC Congress 2007	60%	40%
WCC Congress 2006	58%	42%



**ESC CONGRESS 2012 – INDUSTRY SITE VISIT** 

**11 OCTOBER 2011** 



### Participation by Regions 2006 - 2011

Regions	2006	2007	2008	2009	2010	2011
ESC	75%	76%	76%	76%	73%	70%
Asia Pacific	12%	14%	13%	12%	14%	15%
South & Central America	5%	4%	4%	5%	6%	8%
North America	7%	6%	6%	6%	6%	6%
Africa (non ESC)	1%	1%	1%	1%	1%	1%



**ESC CONGRESS 2012 – INDUSTRY SITE VISIT** 

Rank	2006	2006	2007	2007	2008	2008	2009	2009	2010	2010	2011	2011
1	Germany	1 949	Germany	2 043	Germany	2 897	Germany	2 025	Germany	1 833	France	2 493
2	France	1 855	France	1657	France	1 796	France	1 943	France	1 817	Germany	2 165
3	Spain	1 381	Italy	1 467	Italy	1 481	Italy	1 741	Italy	1 337	Italy	1 473
4	Italy	1 378	UK	1004	UK	1 128	Spain	1 610	UK	960	Brazil	1 159
5	UK	1270	USA	872	USA	935	UK	1 308	USA	903	UK	1 147
6	USA	1077	Austria	843	Greece	860	USA	993	Spain	818	USA	1 119
7	Poland	1044	Greece	802	Spain	784	Greece	912	Sweden	813	Spain	1 108
8	Greece	795	Spain	790	Poland	650	Netherlands	724	Brazil	791	Greece	944
9	Turkey	685	Poland	758	Netherlands	623	Poland	643	Netherlands	697	Japan	900
10	Netherlands	618	China	615	Switzerland	612	Switzerland	641	China	645	China	759
11	Switzerland	611	Netherlands	592	Turkey	516	Brazil	638	Switzerland	652	Netherlands	757
12	Sweden	592	Turkey	588	China	498	Turkey	608	Japan	602	Switzerland	680
13	Belgium	537	Switzerland	572	Sweden	489	Belgium	569	Greece	589	Poland	613
14	China	495	Sweden	523	Japan	462	Sweden	554	Poland	557	India	599
15	Norway	480	Romania	405	Russia	455	Japan	533	Russia	455	Russia	528
16	Russia	450	Russia	404	Austria	449	China	515	Belgium	441	Sweden	523
17	Japan	447	Belgium	396	Belgium	433	Romania	443	India	439	Belgium	509
18	Denmark	422	Denmark	381	India	427	India	442	Turkey	427	Austria	483
19	Portugal	420	Japan	369	Romania	398	Portugal	417	Denmark	398	Romania	460
20	Austria	371	India	365	Brazil	368	Denmark	414	Austria	387	Denmark	399
NON E	SC	2019		2221		2690		3121		3380		4 536



	Average 2002 - 5	WCC 2006	ESC 2007	ESC 2008	ESC 2009	ESC 2010	ESC 2011 actual	ESC 2012 Estimate
Abstracts submitted	9,032	10,593	9,691	9,469	9,848	9,511	10,836	10,000
Abstracts selected	2,958	3,959	3,523	3,532	4,085	4,167	4,276	4,000
Lecture rooms	25	30	30	29	30	30	34	33
Number of sessions	310	356	336	362	364	393	450	450
Expo m <sup>2</sup> occupied	11,785	15,228	13,408	14,214	14,178	12,799	12,026	12,000
Satellite Symposia	57	79	59	64	63	56	44	
Workshops/Mini Satellite Symposia	6	10	13	15	23	28	26	70
Hands on Tutorials	n/a	n/a	n/a	1	3	4	4	4
Active Delegates	19,010	25,501	23,091	23,605	25,056	21,983	27,038	25,000
Total Attendance	24,659	32,544	29,423	30,382	31,323	27,496	32,849	30,000



#### ESC CONGRESS 2012 – INDUSTRY SITE VISIT

**11 OCTOBER 2011** 



## **Suggestions for improvements from ESC Congress 2011 Survey**

•Easier and faster access to food &

beverage

- •Easier and faster access to internet
- More seating
- •Session planning, room selection
- •More clinical trial data
- •More audience participation in sessions

- •More time for discussion
- More hands on tutorials
- •More online content during & after event
- More mobile content/resources
- More activity on Saturday
- •More information before the congress



#### ESC CONGRESS 2012 – INDUSTRY SITE VISIT

**OCTOBER 2011** 



## SPOTLIGHT

## ESC Congress 2011

## **Controversial issues in Cardiology**

48 pre-arranged sessions – *including Focus sessions* & 5 abstract sessions were organised around this theme

## ESC Congress2012 From Bench to Practice

Translating innovative science into daily clinical practice is a challenge shared by clinical scientists and clinical physicians. Only through concerted efforts can we continue to bring further improvements to patient care. By choosing translational science as its 2012 congress spotlight the ESC will encourage critical discussion of new techniques and their rapid transfer into clinical medicine.



ESC CONGRESS 2012 – INDUSTRY SITE VISIT

**11 OCTOBER 2011** 



## Timelines

- 30 September 2011: SCOPE Deadline
- 24-25 November 2011: CPC meeting
- Mid December 2011:

Abstract submission open



ESC CONGRESS 2012 – INDUSTRY SITE VISIT



## Timelines

14 February 2012:

Abstract submission deadline

Mid March 2012:

1 May 2012:

Hot Line/CTRU deadline

Mid May 2012:

Abstract results

Hot Line/CTRU

submission open

June 2012:

Hot Line/CTRU results



ESC CONGRESS 2012 – INDUSTRY SITE VISIT

**11 OCTOBER 2011** 



**Topics by Village** For the delegates' convenience most scientific sessions were arranged by topic in themed villages

#### **Cardiologists of Tomorrow**

A one day track in Room Zagreb was also dedicated to CoT sessions organised by the young for the young.

#### **Clinical case sessions**

www.escardio.org

Clinical cases (presenters were all under 35) selected by the nucleus members of the ESC Cardiologists of Tomorrow were presented during interactive sessions chaired by a senior cardiologist and a younger colleague.

#### **Track for General Practice Physicians and Nurses**

#### More Joint sessions with Global perspective

including the Brazilian Society of Cardiology, the Saudi Heart Association, the Chinese Society of Cardiology, and Cardiological Society of India.



#### ESC CONGRESS 2012 – INDUSTRY SITE VISIT



**Gender Track** 

www.escardio.org

A series of abstract sessions on Sunday 28 and Monday 29 August

#### **Clinical registry highlights**

were introduced to highlight a growing number of excellently performed innovative registries. The primary outcomes of these registries were presented for the first time in this new session type

**Live streaming interactive sessions** (via twitter) 3 Cardiologists of Tomorrow sessions (interactive) And the Highlight session (without)

## Scientific Programme mobile app for smart phones and tablets



ESC CONGRESS 2012 – INDUSTRY SITE VISIT



### ESC Congress 2011 Abstract Programme

#### 10,836 submitted abstracts 4,276 accepted (39,46% acceptance rate)

ESC CONGRESSES	2008	2009	2010	2011
Number of abstracts submitted	9,669	9,848	9,511	10, 836
Number of abstracts accepted	3,534	4,085	4,167	4,276
Acceptance rate	36.55%	41.48%	43.81%	39,46%



**ESC CONGRESS 2012 – INDUSTRY SITE VISIT** 

**11 OCTOBER 2011** 



#### Abstract submission and acceptance by country « top 20 list » for ESC Congresses

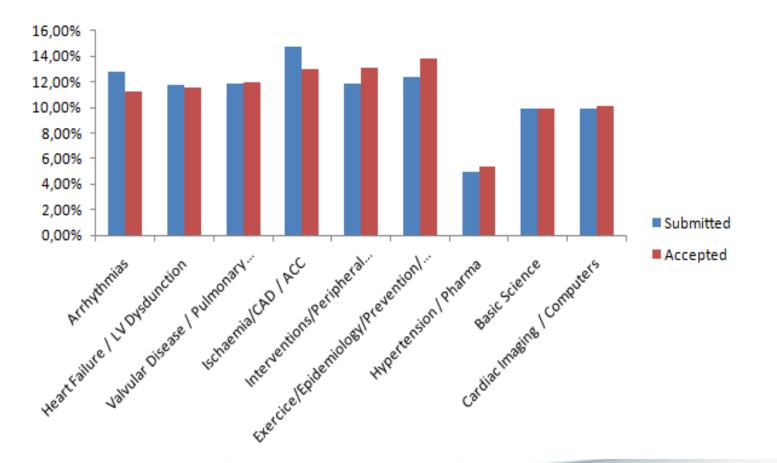
Abstracts by country	ESC CONGRESS 2010			ONGRESS 2011	SUBMITTED +/- 2010 & 2011	
	Acc	Subm	Acc	Subm	n°	%
Japan	318	783	463	1 213	430	54,92%
Italy	425	913	385	998	85	9,31%
Germany	546	936	514	962	26	2,78%
Spain	204	526	257	594	68	12,93%
United Kingdom	242	449	243	527	78	17,37%
Poland	173	507	158	524	17	3,35%
Greece	235	559	198	483	-76	-13,60%
France	238	443	226	481	38	8,58%
United States of America	175	284	201	387	103	36,27%
Netherlands	221	368	215	363	-5	-1,36%
Russian Federation	51	243	71	363	120	49,38%
Portugal	113	337	78	328	-9	-2,67%
Brazil	65	204	88	304	100	49,02%
Korea, Republic of	97	229	89	221	-8	-3,49%
Turkey	48	233	58	218	-15	-6,44%
Australia	64	115	93	184	69	60,00%
China, (Inc Hong Kong)	72	174	55	184	10	5,75%
Switzerland	116	185	90	180	-5	-2,70%
Sweden	82	172	77	154	-18	-10,47%
Canada	40	68	63	118	50	73,53%

**ESC CONGRESS 2012 – INDUSTRY SITE VISIT** 





## **Abstract submission by main topics**





#### **ESC CONGRESS 2012 – INDUSTRY SITE VISIT**

**11 OCTOBER 2011** 



#### ESC Congress 2011 Faculty - Top 20 by country

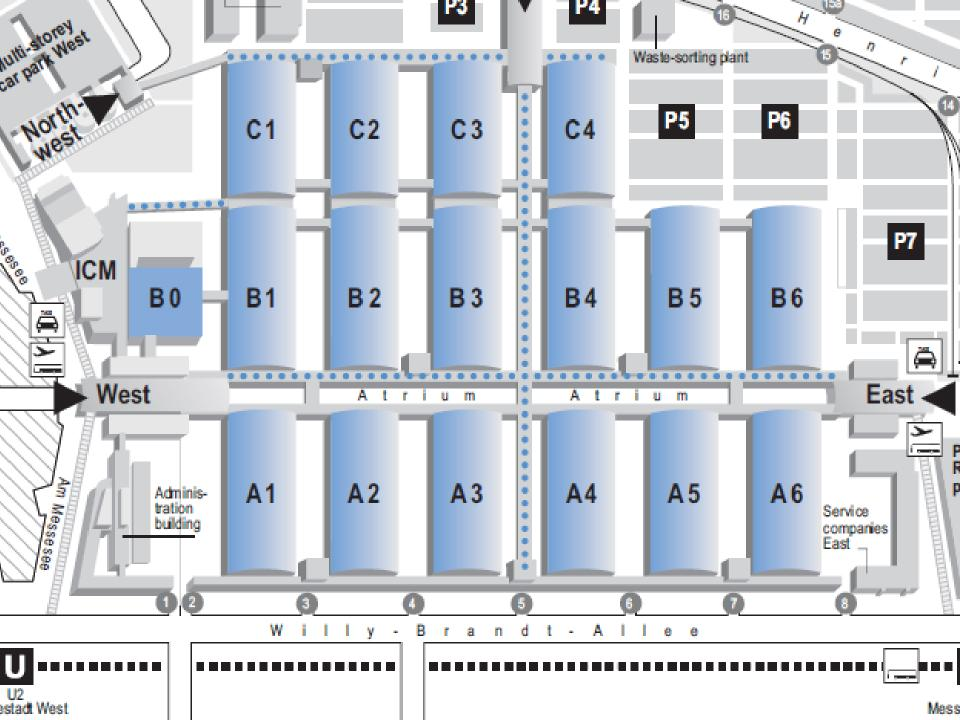
Germany	161
<b>United-Kingdom</b>	134
France	126
Italy	115
USA	113
Netherlands	71
Spain	58
Switzerland	52
Belgium	47
Greece	32
Sweden	31
Poland	24
Austria	21
Portugal	16
Denmark	16
Finland	15
Norway	14
Canada	14
Japan	13
Czech Republic	10

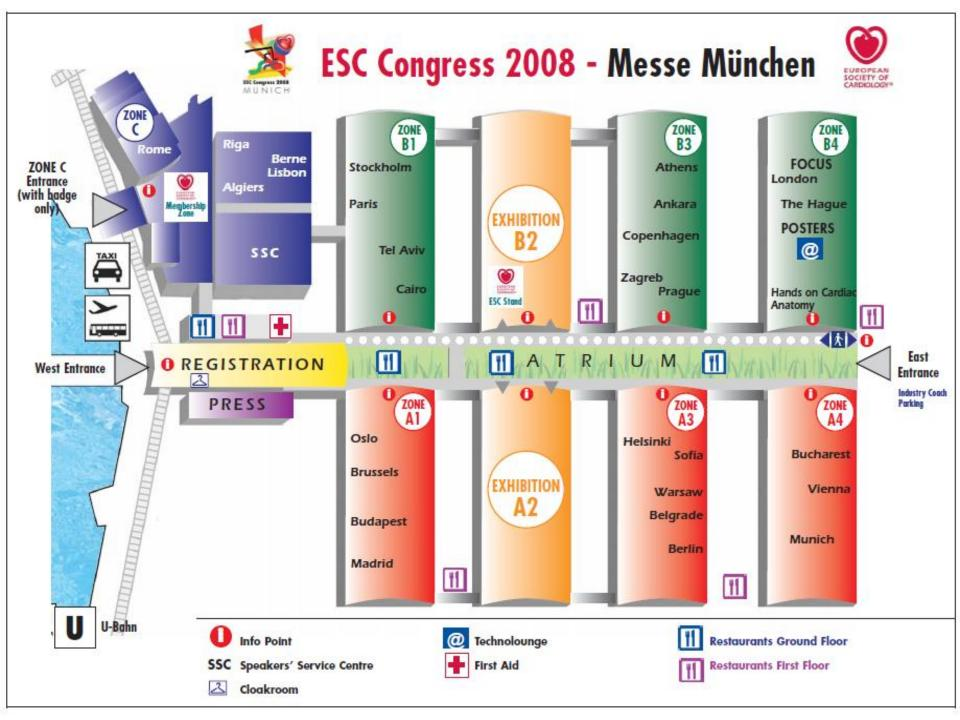


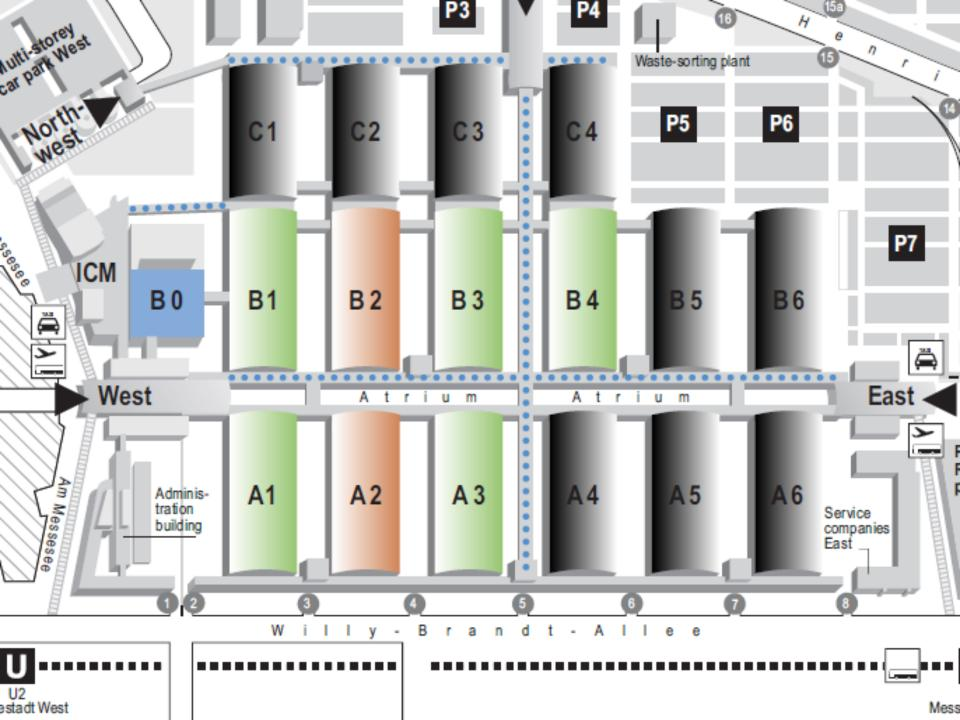
#### ESC CONGRESS 2012 – INDUSTRY SITE VISIT

www.escardio.org













- **\* Main Entrance** 
  - 2 min walking distance from Train Station
- \* East Entrance
  - Industry Coach Parking





**ESC CONGRESS 2012 – INDUSTRY SITE VISIT** 





#### **\*** Modern and state-of-the-art technical infrastructure

\* Experienced management team !

\* 3<sup>rd</sup> ESC Congress



ESC CONGRESS 2012 – INDUSTRY SITE VISIT





- Compact Layout and interconnecting Halls
- \* Village Concept
- \* Exhibition Halls strategically located for optimum traffic
- \* Principal Catering outlets located within Exhibition Halls
- Delegate Registration (incl. IWD) and ESC Zone switched



ESC CONGRESS 2012 – INDUSTRY SITE VISIT

**11 OCTOBER 2011** 



## **Lecture Rooms**

#### Number of Rooms

- 29 in Munich 2008
- 34 in Paris 2011
- 33 in Munich 2012

#### **Capacity Range**

- 3 000 seats
- 1 000 seats
- 800 seats
- 500 seats
- 250 seats
- 200 seats



#### ESC CONGRESS 2012 – INDUSTRY SITE VISIT

**11 OCTOBER 2011** 





### To a successful

### ESC Congress 2012...



www.escardio.org



**ESC CONGRESS 2012 – INDUSTRY SITE VISIT** 



**NEW** 









#### ESC CONGRESS 2012 – INDUSTRY SITE VISIT

**11 OCTOBER 2011** 



ESC INDUSTRY PROSPECTUS 2012



#### Pricing unchanged

New Saturday Opening: 15.00

#### Platform for Scientific Exchange

#### Technical Guidelines (Hanging Points, Exhibition Badges tbd)

#### EUROPEAN SOCIETY OF CARDIOLOGY®

#### **ESC CONGRESS 2012 – INDUSTRY SITE VISIT**

#### www.escardio.org



ESC INDUSTRY PROSPECTUS 2012

Z Scientific Activities							
CME Accredited Programmes	Industry Sponsored Sessions						
Satellite Symposia can be CME Accredited.	SATELLITE SYMPOSIA						
The supporting company is free to choose their	45, 60 or 90 minutes Satellite Symposia allow						
CME Provider and support the programme	for review or update results from recent						
via an unrestricted educational grant. Satellite Symposia can be accredited	trials and ongoing studies. These sessions are organised by sponsoring companies within						
by EBAC, the European Board for	the Congress Centre in fully furnished and						
Accreditation in Cardiology.	AV equipped ESC lecture rooms ranging in						
EBAC accreditation confirms the scientific	HANDS-ON TUTORIALS						
and educational quality of a programme, and allows the participants to receive CME credits	Hands-On TUTORIALS Hands-On Tutorials offer companies a						
for the time spent in the educational activity.	means of associating with the educational						
	requirements of delegates in an exclusive						
A Satellite Symposium with EBAC	and intimate environment. These industry						
accreditation will be officially announced as "EBAC Accredited Educational Programme	sponsored tutorials provide participants with an opportunity for hands-on and/						
supported by an unrestricted grant from	or one to- one learning from clinical and/						
company X"							
	expertise. Hands-On Tutorials are organised						
CME or EBAC Accredited programmes should be booked in the same time slots	in dedicated rooms for 30 pax per session maximum. One room is allocated per						
as industry sponsored sessions as listed on	company for the duration of the congress.						
the following page. Satellite Symposia rates	Hands-On Tutorials sessions can be						
and rules apply except for specific EBAC promotional restrictions.	organized From Saturday 25 to Tuesday 28 August 2012, between 09:00 and 18:00						
promotional restrictions.	August 2012, between 07:00 and 16:00						

Product Categories: Satellite Symposia
& Hands on Tutorials

 Each Timeslot now optimised: 45, 60 or 90 min session options

Clear Exhibitor and non-Exhibitor Fee

•Fixed Fee for Lecture Room Rental

 Technical Guidelines (Room Assignment, Room Set-Up tbd)



#### ESC CONGRESS 2012 – INDUSTRY SITE VISIT

**11 OCTOBER 2011** 





Focus on Educational Products
Mobile Application to be enhanced
Delegate services to be improved
Excellent onsite promotion facilities
Technical Guidelines (Product Specs, Onsite Advertising tbd)



#### ESC CONGRESS 2012 – INDUSTRY SITE VISIT

**11 OCTOBER 2011** 





Ranking for Orders defined

Application Deadlines in eachchapter

Group Registration open midDecember

 Function Spaces & Hospitality Requests taken

 Technical Guidelines (Function Spaces Points tbd)



ESC CONGRESS 2012 – INDUSTRY SITE VISIT

**11 OCTOBER 2011** 



**NEXT STEPS:** 

•Tour of Congress Centre & Private Meetings

Industry Services Team at your service

 Exhibition (exhibition@escardio.org)
 Scientific (satellite@escardio.org)
 Sponsorship (sponsorship@escardio.org)
 General (industry\_services@escardio.org)

 Client Web Site <u>www.escexhibition.org</u>



ESC CONGRESS 2012 – INDUSTRY SITE VISIT

www.escardio.org

munic