Virtual Site Visit

Agenda



- Intro
- EACVI 2020 Rational & Scientific Programme
- Q&A
- Virtual Tour of the Building
- Industry Offer
- Q&A
- Next Steps



EACVI Congress strategy







EACVI 2020: a NEW Congress

Wednesday 09 - Saturday 12 December 2020

Barcelona - Spain

The **essential, one and only event** on cardiovascular imaging in 2020, gathering beginners and experts of all CVI techniques.

EACVI 2020: Patient centric approach

- Focusing on diseases while addressing technical aspects
- Target audience: HCPs involved in daily clinical practice

It will place HCPs at the cutting edge of Imaging:


- Build bridges among modality experts
- Deepen their knowledge of their own technique
- Broaden their comprehension about multimodality





Congress Schedule





EACVI is supporting the Young Generation



EACVI is offering Congress Educational Grants to young healthcare professionals and physicians who have limited access to funding or difficulties to obtain financial assistance in order to attend the EACVI 2020.

60 Educational Grants will be allocated to Young EACVI Members under 40yo.



Scientific Programme Main Theme



Getting ready for the future: from early diagnosis to patient management and outcomes





Scientific Programmes Committee members



| Roles | Names |
|---------------------------------|---|
| Programme chair | Bernard Cosyns |
| Programme co-chair CMR | Steffen Petersen |
| Programme co-chair Nuclear & CT | Alessia Gimelli |
| Programme co-chair Echo | Maurizio Galderisi |
| EACVI President (2018-2020) | Thor Edvardsen |
| Advisors | Bogdan Popescu, Erwan Donal, Chiara Bucciarelli-Ducci, Julien Magne and Oliver Gaemperli |
| IRT Chair (Industry liaison) | Elif Sade |



Scientific Programme



I. Multi-Modality Imaging (MMI): 3 Large lecture rooms

Sessions focused on pathologies & structure around the themes:

Diagnosis → Patient Management → Outcomes & costs & opportunities

- ✓ Ischemic Heart Disease
- Hypertrophic Cardiomyopathy
 - ✓ Valvular Heart diseases
 - ✓ Congenital Heart Disease
 - ✓ Arrhythmias
 - ✓ Heart Failure
 - ✓ Pericardial Disease
 - \checkmark Aorta and Vessels
- ✓ Prevention, Rehabilitation and Sport Cardiology
- Cardiovascular diseases in special populations



Specific Tracks: Echocardiography / CMR / Nuclear / CT

1 dedicated Room per technique:

Basic: Level 1 Certification track in collaboration with EACVI Certification & Education Committees

> Advanced: Latest updates in the technique











Special sessions & Learning environment



Hub: Special sessions addressing multiple topics (debates with experts, KOLs...)

Agora: Abstracts & Clinical cases





Preliminary GRID

9 Lecture Rooms incl.

1 Agora

1 Hub

Lunch breaks open for Industry Sponsored Sessions

| | _ | | | WEDNESDAY | 09 DEC 2020 | Dec 2020- Ban | Leiona Spain | | |
|-------------------------|-----------------------------------|---|-------------------------------|--|---|---|---|--------------------------------------|---------------------------|
| | MULTIMODALITY Room 1 | MULTIMODALITY Room 2 | MULTIMODALITY Room 3 | Room ECHO required 6 H* In Grid 8,5H | Room CMR Required 12H* In Grid 12,25H | Room CT- Required 10 H* In Grid 12H | Room NC Required 10 H* In Grid 10,25H | AGORA Abstract-Based Programme | HUB Special Sessions |
| 08:30 | | | | ECHO | CMR | ст | Advanced CMR | 9 | |
| 10:00 | | | | Leno | cinit | | | inic | US |
| 11:00 | DIAGNOSIS | DIAGNOSIS DIAGNOSIS | DIAGNOSIS | ECHO | CMR | ст | Advanced NC | bstract & Clinica cases | pecial Sessions |
| 12:15 | PATIENT MNGT OUTCOME COSTS | PATIENT MNGT OUTCOME COSTS | PATIENT MNGT OUTCOME COSTS | | | | | ict & C cases | See |
| 13:45 14:45 15:00 | & CHALLENGES | & CHALLENGES | & CHALLENGES | ECHO | CMR | СТ | Advanced NC | stra | cial |
| 16:00 | | | | ECHO | CMR | СТ | Advanced NC | Ab | Spe |
| 17:00 18:00 | | | | ECHO | Advanced CMR | ст | Advanced NC | | 0, |
| | | | | | | | | | |
| 08:30 | | | | THURSDAY 10 | DEC 2020 | | | ī | |
| 10:00 | | | | ECHO | CMR | ст | NC | ses | |
| 11:00 | | | | FCHO | CMR | | | l ca | US . |
| 12:15 | DIAGNOSIS | DIAGNOSIS | DIAGNOSIS | ECHO | CMR | СТ | Advanced NC | lica | ssio |
| | PATIENT MNGT OUTCOME COSTS | PATIENT MNGT OUTCOME COSTS | PATIENT MNGT OUTCOME COSTS | | | | | Clin | See |
| 13:45 14:45 15:00 | & CHALLENGES | & CHALLENGES | & CHALLENGES | Advanced ECHO | CMR | Advanced CT | NC | త | pecial Sessions |
| 16:00 | | | | Advanced ECHO | Advanced CMR | Advanced CT | NC | ract | be |
| 17:00 18:00 | | | | Advanced ECHO | Advanced CMR | Advanced CT | NC | Abstract & Clinical case | 01 |
| | | | | FRIDAY 11 DE | C 2020 | | | | |
| 08:30 | | | SNOSIS DIAGNOSIS | Advanced ECHO | | Advanced CT | NC | l | |
| 10:00 | | | | Advanced ECHU | CMR Advanced CT | NC | ica – ov | SU | |
| 11:00 12:15 | | DIAGNOSIS | | Advanced ECHO | CMR | Advanced CT | NC | Clin. | pecial Sessions |
| 13:45 | PATIENT MNGT OUTCOME COSTS | PATIENT MNGT OUTCOME COSTS | PATIENT MNGT OUTCOME COSTS | | | | | ct & C cases | Se |
| 14:45 15:00 | & CHALLENGES | & CHALLENGES | & CHALLENGES | Advanced ECHO | CMR | СТ | NC | cart | cial |
| 16:00 17:00 | | | | Advanced ECHO | Advanced CMR | СТ | NC | Abstract & Clinica cases | Spe |
| 18:00 | | | | Advanced ECHO | Advanced CMR | СТ | NC | | |
| | | <u> </u> | | SATURDAY 12 | DEC 2020 | | | | |
| 08:30 | | | | 08:30-09:15 (45min) | | | | ses | ses |
| 09:00 | | | | CT Highlight 09:15-10:00 (45 min) | | | | l ca: | Abstract & Clinical cases |
| 09:30 | | | | NC Highlight | | | | lica | iica |
| 10:00 | DIAGNOSIS PATIENT MNGT OUTCOME | DIAGNOSIS PATIENT MNGT OUTCOME COSTS & CHALLENGES | | | | | | Clin | Clin |
| 10:30 | | | | | | | | õ | õ |
| 11:00 11:30 | | | | 11:00-11:45 (45min) | | | | Abstract & Clinical cases | act |
| 12:00 | | | | CMR Highlight 11:45-12:30 (45 min) | | | | | ostr |
| | | | | ECHO | | | | | |

DRAFT - EACVI 2020 - 09 Dec to 12 Dec 2020- Barcelona Spain





Abstract based programme - Awards

All accepted abstracts will be published in the EHJ- Cardiovascular Imaging*

2 Young Investigator Award (YIA) Sessions**

- The 1st Prize winner -Basic Science will receive a €1 000 prize and will present his winning research at the American Society of Echocardiography (ASE) Meeting 2021.
- The 1st Prize winner Clinical Science will win €1 000 and will present his winning research at the Japanese Society of Echocardiography (JSE) Meeting 2021.
- The 3 runner-up's of the 2 YIA sessions will win a €250 prize each.

Artificial Intelligence Award session**

- The first prize winners of each session will receive a 1000€ prize.
- Runner-ups will receive a 250€ prize

Clinical Cases Award session**

- All finalists will be offered a free registration to EACVI 2020
- The first prize winner will receive an EACVI Educational book

**All finalists will be granted a registration to attend EACVI 2020







BeRead

EACVI European Association of Cardiovascular Imaging

Scientific Calls

- 1April 25 June Call for abstracts
 1 April 6 July Call for Clinical Cases
- 1-29 July Call for Late Breaking Science

Registration Deadlines
Early fee: 30 Sept.
Late fee: 2 Nov.
Last minute fee: 2 Dec.





EACVI European Association of Cardiovascular Imaging



The world of cardiovascular imaging in ONE congress



Question & Answers



EACVI 2020 - The Perfect Destination

9-12 December, Barcelona

- Attractive destination
- Good climate
- Easy access from all Europe
- Affordable (Hotel, taxis, restaurants...)







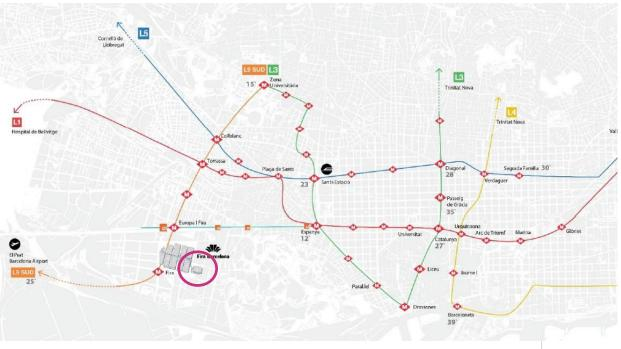


EACVI 2020 Venue: Fira Gran Via, Hall 8



The perfect location in the city

- Distance to Airport -> 12Km
- Distance to city centre -> 3km
- Metro station (L9) 550m from entrance
- 5 000 hotels rooms in a 3km radius, 1500 at walking distance

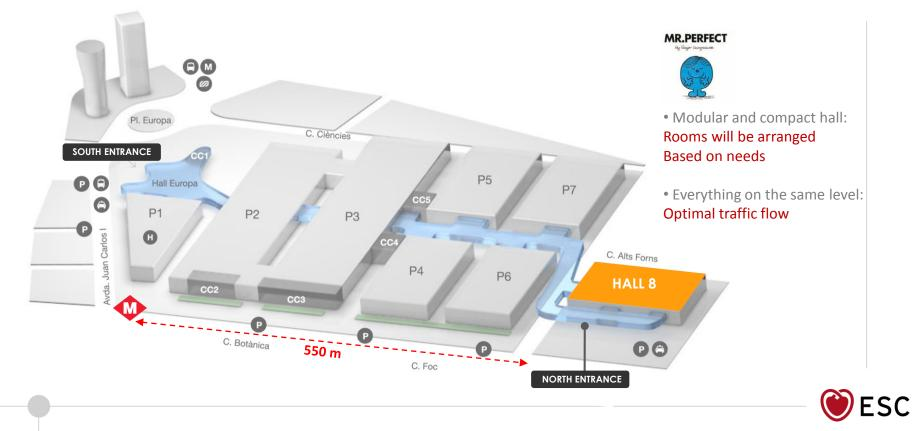




EACVI 2020 Venue: Fira Gran Via, Hall 8







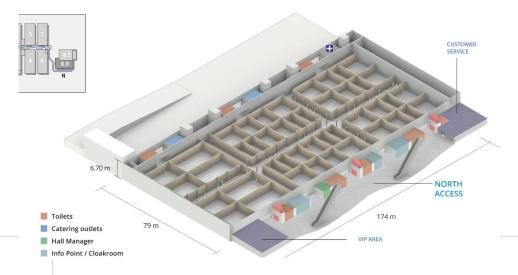




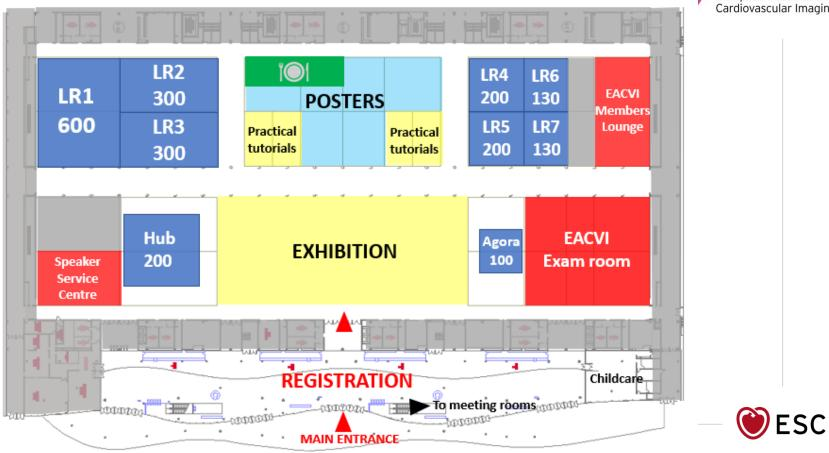








PRELIMINARY LAYOUT



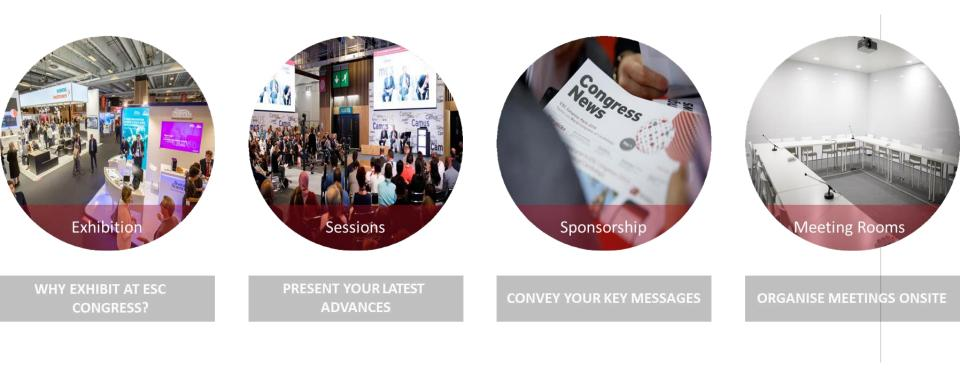
FIRA HALL 8.00 VIRTUAL TOUR





Industry opportunities Overview

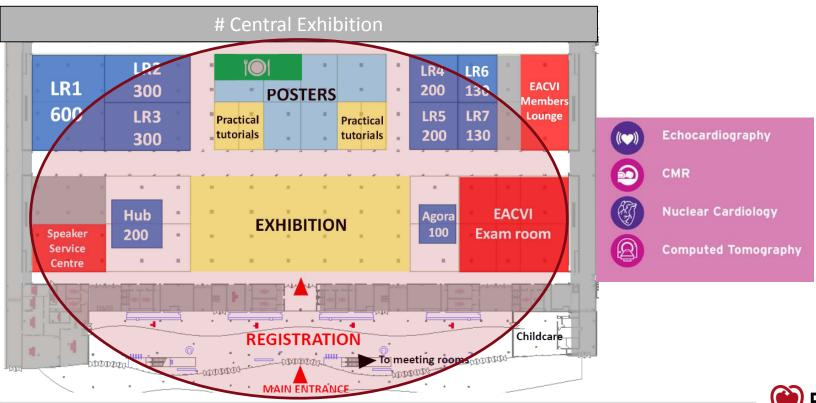






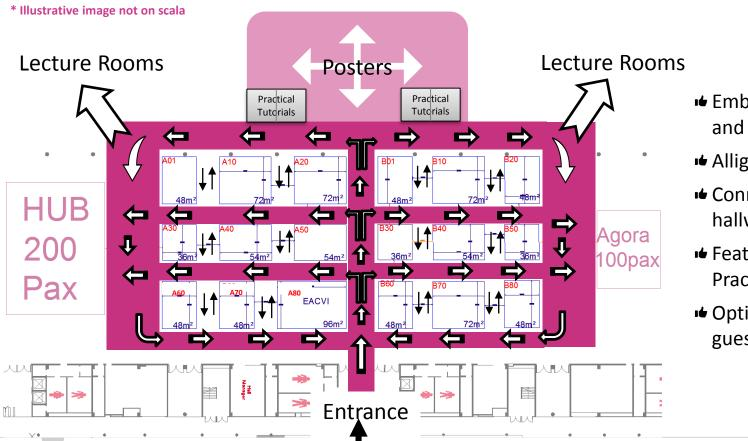
Industry opportunities Exhibition







EACVI 2020 – Zoom on Exhibition





- Embedded between Hub and Agora
- Alligned vertical hallway
- Connecting horizontal hallways
- Featuring 4 adjacent
 Practical Tutorials Rooms
- Optimizing expected guest flow



Industry opportunities Sponsored Sessions



Satellite Symposium

In-depth view and pertinent data of scientific progress and research in cardiovascular care.

- Large audience (100 to 600 pax)
- 60'
- Lecture room presentation



Expert on the Spot (add to Sat.)

Interactive sessions with further opportunity to question and exchange with topic experts.

- Limited audience 200/100 pax
- Short sessions 30'
- HUB & AGORA: format designed to ensure experts interact with delegates



EACVI European Association of Cardiovascular Imaging



Practical Tutorials

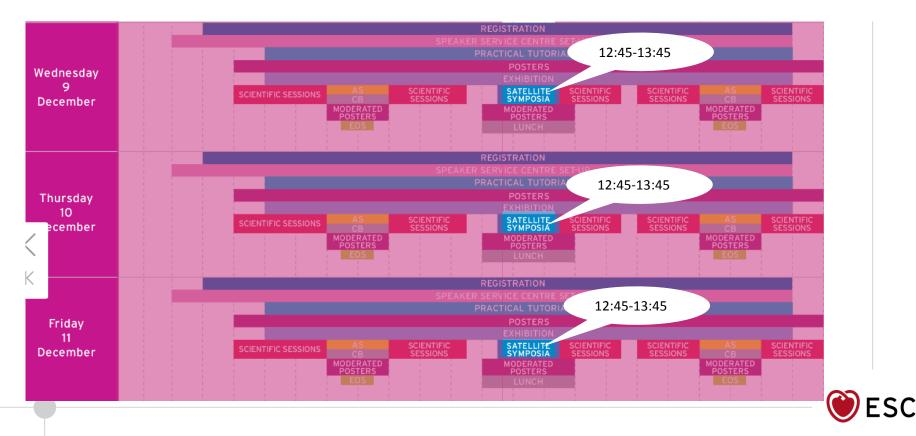
Tutorials providing participants with an opportunity for hands-on, one-on-one learning from clinical cases with experts on specific areas.

- Registered audience ~100 pax
- 4 to 5 sessions of 60' to 90' per day during the 3 days of the congress. (12 to 15 in total)

Industry opportunities

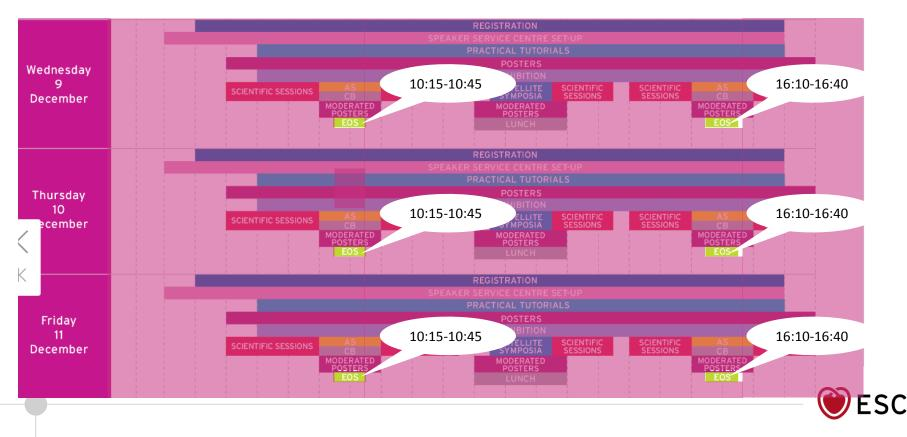
Sponsored Sessions – Satellite Symposium



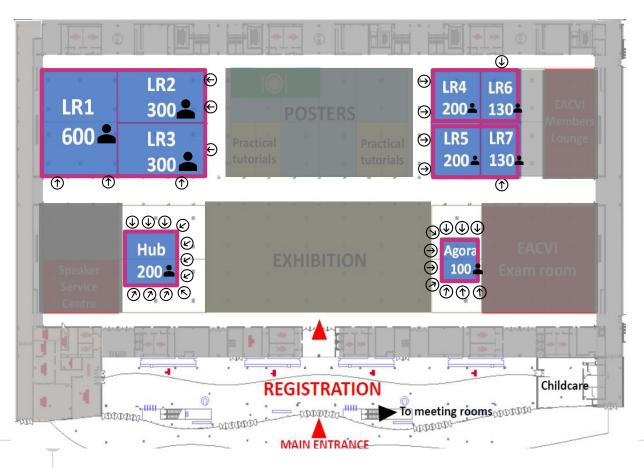


Industry opportunities Sponsored Sessions – Experts on the Spot





EACVI 2020 – Industry Sponsored Sessions





- Integrated in Hall 8
- I Hub + 1 Agora
- Seating capacity ranging from 100 to 600 seats
- Hub and Agora offers additional standing space

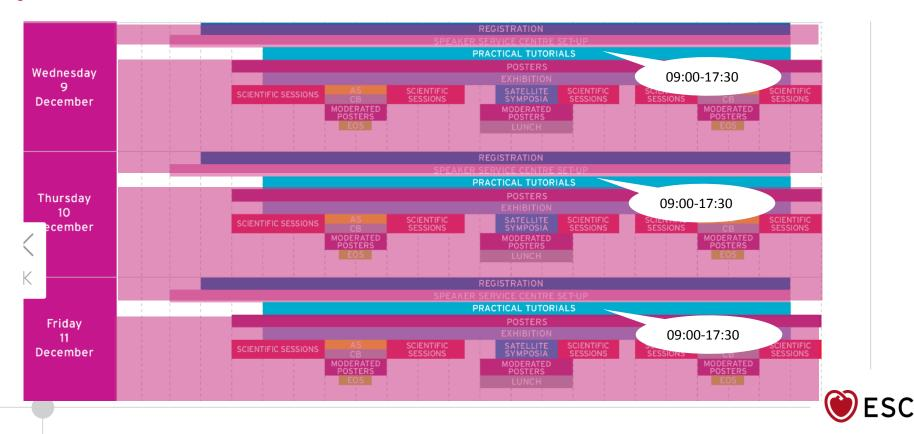






Industry opportunities Sponsored Sessions – Practical Tutorials





EACVI 2020 – Practical Tutorials



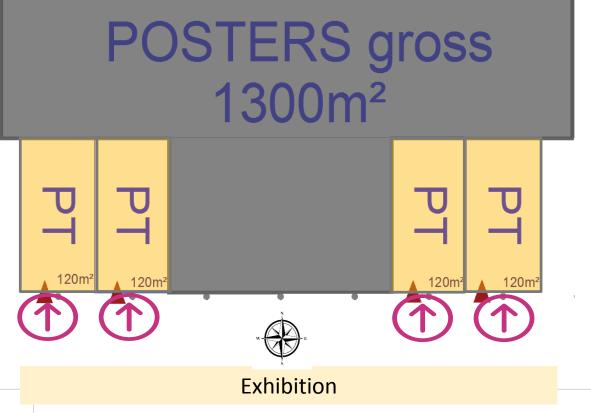
EACVI European Association of Cardiovascular Imaging

ESC



EACVI 2020 – Zoom on Practical Tutorials



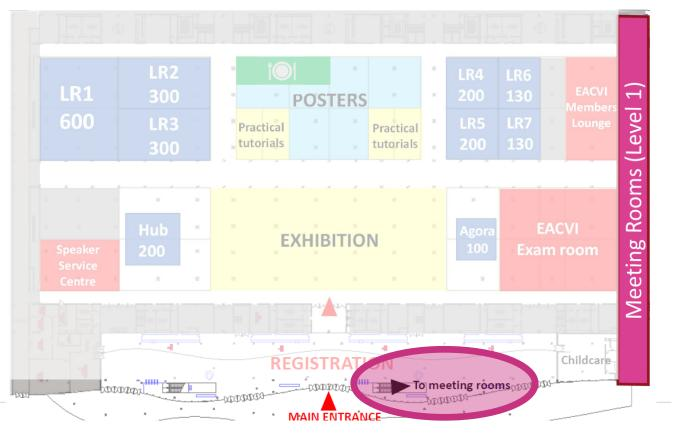


- Directly above exhibition square
- You can organise sessions throughout the entire day
- 🕩 120 sqm
- ✤ 100 pax in theatre set up
- ✤ 50 pax in classroom set up



Industry opportunities Meeting Rooms







EACVI 2020 – Meeting Rooms CC8



EACVI European Association of Cardiovascular Imaging

and and man inter

➡Bright ➡Built walls

⊯Quiet

8.02

Industry opportunities Sponsorship





eBlast DON'T MISS THESE ESC CONGRESS 2017 PARTNERS ACTIVITIES PERSONAL PROPERTY AND INC. INSERT TITLE HOR IN TALKER 84.51.0577 VALNER MAXONIN MAXIPLIN MAR MUM main of the Press of Price Location with second in the Looston of the Examine: 200 German 2017 DOMESTIC: THE Gergram 2017 INSERT TITLE FERS MODIT RELEMENT INCOME THE CALENCE IN TALLY P. IN CLOSES 112.1.8079 MAXIMUM MAXIMUM MAX MUM Loudie- of the Best's of FPG Location of the Booth or 1907. Location of the Excellent TAU Corpore 2011 marie CF. Carstran 201 INSERT TITLE HERE INSERT THE REPORT INSERT TITLE HORE 10.2115.00 DO DIAMONT 15/31.000 MAXMPLIN Internet of the Book of 100 Linealized Res Rests of Res Section 2000 Linealized Res Rests of RES. Linealized Res Rests of RES.





+ 1609 (839 / M-9045-80 - Protection Control C



C1000000 in the second se 114424

EACVI

2020

Q



| | Mobile App S & Push Notif | | | | | |
|------------|---|-----------------------------|--|--|--|--|
| y 30 | ESC Congress Amsterdam 2020 Det de tre volt of actives; togeter 29 August - 2 September | | | | | |
| PATRA E | ESC Asia | Messages Become a member | | | | |
| | 08-10 Nov Singspore | ۲ | | | | |
| | 10.3 (24) | ~ | | | | |







Sales Open dates: April 14 @ 14h.

1st EACVI Congress: Assignement on 1st Come 1st Served
as per Order Form Signed
Order online: <u>http://www.escexhibition.org/EACVI2020</u>
All answers to your questions on <u>escexhibition.org</u> within
Industry Prospectus and Guidelines
Any other question: industry@escardio.org







EACVI European Association of Cardiovascular Imaging



The world of cardiovascular imaging in ONE congress



Question & Answers

