

Information brochure

EasyScan, your badge reader solution



The IT Event Platform







Before the event

Log into your account* on <u>www.events-eurodocument.com/acutecardiocare2019</u>

(*) Your ID and password will be sent by email as soon as your order's payment has been registered.

You will be given the opportunity to assign each badge reader a name for easy identification and also set up action codes to qualify your visitors.

eosystem	-			ESC CONCRESS BARCELOKA 2016
		Connection		
	erName:		Login	
	605U5000 - E	urodocument	- Copyright	_

	Action Codes	
Statistics Action Codes Scan Readers	Fill in your action codes (name of product, action). Cilic on → te add your action codes. Add, edit or delete as many action codes as you want. Save your action code by cilcking on ■. Phint your action codes list.	
	Action Codes	
ive Scans List	Send brochures	200
Customers	Send information email	10
Scan Readers	Product A	
	Product 26	
mport Scans	Product B	
Update DB		6.01×
Jpload Logo	Product C	
	To call for rendez-vous	20a
Logs		
	Not interested	
Admin		+



2/8 – How to use



Rename your badge reader

Click on « Scan Readers » and select « Manage ».

Edit the name of your badge reader by clicking on \swarrow

Type the name of your badge reader

Save your badge reader's name by clicking on







Fill inClickAdd,

Save
Print

Send pro

Send info Product Product Product To call fo Not inter



Create Action Codes

Click on « **Action code** » and select « **Manage** ».

Edit your first action code.

Click on $\frac{1}{2}$ to add this action code

Save your action code by clicking on \square

Add, edit or delete as many action codes as you want!

Print your action codes list.

	Statistics	1 ⁸ 40 –
	Scan Readers	30 -
Statistics Action Codes Scan Readers Save Scans List Client1 Logout	 Fill in your action codes (name of product, action). Click on to add your action codes. Add, edit or delete as many action codes as you want. Add, edit or delete as many action codes as you want. Print your action codes list. Add Action Code Send product brochu Insert	Print
r action codes (name of product, actio to add your action codes. or delete as many action codes as you action code by clicking on ≅. action codes list.		
t brochure	Activit COURS	28
ation email		2
		2
		2 📓
		2
pointement		2
d		2
		+
NTRY.	Print	



4/8 - How to use

During the event

Retrieve your badge reader(s) from our desk (generally located in the registration area) during opening hours from 08:00 to 18:30.

During the show, scan your visitors' badges.

You can assign action codes to your visitors (page 5).

At the end of the event, simply bring your badge reader(s) back to our desk.

Our team will upload your data onto the EasyScan platform.

Access your personal EasyScan space to view statistics and download your data into an Excel file.

-> Please note that your data will remain available for no more than 1 month after the congress ends.









Assign Action Codes

You are given the opportunity to assign action codes to your visitors in order to qualify your visitors and be able to work on your leads. Please process as follows in that precise order :

1/ First of all scan your visitor's badge;

2/ Then scan the action code you want to assign to your visitor;

You may assign several action codes to a single visitor.

	Customer Name: Client	
	Select a scan reader	~
Send product brochure	Send information email	Product A
✓ Print this action code	Print this action code	✓ Print this action code
Product B	Product C	To call for appointement
Print this action code	✓ Print this action code	Print this action code





Collect your Data

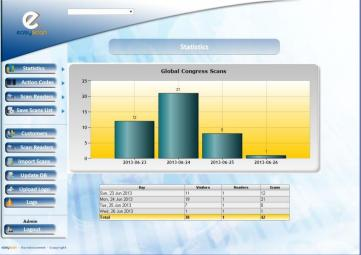
Go to **«Save scan List»** Save Scans List and select **«Scan List**»

Select a particular day and save your scan list per date Save Scans List

or click on Save All Lists to dowload all of your scans during the congress.

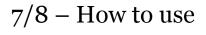
- ✓ Download your data into an Excel file
- ✓ Filter your contacts and/or other category
- ✓ View your statistics

To view statistics charts click on **Statistics** There are 2 view modes : Global or per day



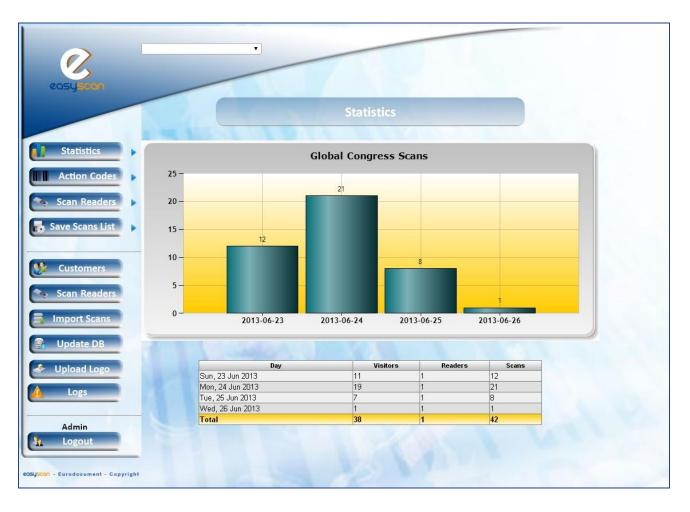
stics 🕨 🕨	Wed, 06 1	1ar 2013 T	hu, 07 Ma	r 2013	Fri, 08 f	Mar 2013 Sat, 0	9 Mar 2013							
n Codes 🕨		ave Scans	List											
Readers	Hour	ReaderName	Title	Initials	Firstname	FamilyNameWork	placeInteres	tActivity	Department	Institute	AdressLine1	AdressLine2A	dressLine:	•
ans List 🕨	08:14:23	10000011	Associate Prof	r -	Linda	Ernstsen					Aasvangveier 29			
	08:23:00	Reader1	Associate Prof	L	Linda	Ernstsen					Aasvangveier 29			
1 ut	08:31:37	Reader1	Dr	v	Veronique	Moerman					Frans Louwersstraa 5			
_	08:40:14	Reader1	Dr	v	Veronique	Moerman					Frans Louwersstraa 5			
ument - Copyright	08:48:51	Reader1	Dr	v	Veronique	Moerman					Frans Louwersstraa			
	08:57:28	Reader1	Associate	L	Linda	Ernstsen					Aasvangveier 29			
	09:06:05	Reader1	Associate Prof	L	Linda	Ernstsen					Aasvangveier 29			
	09:14:42	Reader1	Dr	v	Veronique	Moerman					Frans Louwersstraa 5			
	09:23:19	Reader1	Dr	v	Veronique	Moerman					Frans Louwersstraa 5			
	09:31:56	Reader1	Dr	v	Veronique	Moerman					Frans Louwersstraa 5			
	09:40:33	Reader1	Associate Prof	L	Linda	Ernstsen					Aasvangveier 29			
	09:49:10	Reader1	Associate	L	Linda	Ernstsen					Aasvangveier 29			
	09:57:47	Reader1	Dr	v	Veronique	Moerman					Frans Louwersstraa 5			
	10:06:24	Reader1	Dr	v	Veronique	Moerman					Frans Louwersstraa S			







Global







8/8 - How to use

Per day

